

Hoses for sanitary and heating applications, environmental engineering and industry



A large fleet of braiding and assembly machines

for maximum manufacturing flexibility

PRESENTATION

> IFT, an OMERIN Group subsidiary since 1976, benefits from the support of a very large fleet of machines and the Group's many areas of expertise: textile braiding, metal braiding, elastomer extrusion, coated braided sleeving.

Our strategy of developing a complete range of **HOSES** has led us to integrate the assembly and crimping of fittings, along with the design and manufacture of special assemblies and fittings.

IFT completes its product range with the production and sale of bulk braided hoses and fittings, crimping tools and accessories, thermal insulation sheaths and heating cables.

Our constant investment in productivity has enabled us to acquire genuine expertise in medium and large production runs of flexible sanitary and heating hoses.

Thanks to this organisation and the dynamism of our team, we can respond quickly and carefully to both large and small orders.















www.flexibles.com



QUALITY AND CERTIFICATIONS

- ▶ Our ISO 9001-certified Company (2015 version) has created a Method/Quality department with a view to constantly improving our products and processes; all our employees are committed to this continuous improvement approach.
- ➤ To meet quality requirements, our Company has equipped itself with high-performance control and research resources. All the products we manufacture are tested at every stage of the production process in our laboratory in AMBERT.
- ▶ In addition to the test reports issued by our laboratories, approved laboratories attest to the quality of our products subject to specific constraints and to the reliability of our testing facilities.
- ▶ Our hoses have been approved by bodies such as CSTB, BUREAU VERITAS, etc.

Brands

EZYFLEX ®	 RANGE OF VERSATILE HOSES FOR HOT AND COLD WATER IN THE SANITARY AND HEATING SECTORS
SHOWERFLEX®	• RANGE OF SHOWER HOSES
W-FLEX®	RANGE OF HOSES AND FITTINGS FOR WASTE WATER
EKOFLEX®	RANGE OF HOSES FOR RENEWABLE ENERGY HEATING
SUNNYFLEX®	RANGE OF CONNECTIONS AND FITTINGS FOR SOLAR THERMAL PANELS
CLIMFLEX®	RANGE OF HOSES AND FITTINGS FOR AIR CONDITIONING AND COOLING SYSTEMS
QUAL'IFT®	RANGE OF LOW AND HIGH-PRESSURE HOSES
SILITUBE® X SILITAPE®	BRAIDED SLEEVES AND TAPES IN MINERAL FIBRE COATED WITH WATERPROOF AND FIREPROOF SILICONE RUBBER
SILIGAINE®	BRAIDED INSULATING SHEATHS
STOPGEL®	• READY-TO-USE HEATING CABLES
FLEXTRACE®	SELF-REGULATING HEATING CABLES FOR DOMESTIC HOT WATER



ORGANISATIONS AND APPROVALS

Organisations



Centre Scientifique et Technique du Bâtiment (Scientific and Technical Centre for Buildings) Independent French certification body for the water and building sectors.

Guarantees hose quality by issuing a CSTB technical evaluation.





The ISO 9001 standard is part of the ISO 9000 series of standards for quality management systems. It sets out the organisational requirements for implementing and improving a quality management system in order to increase customer satisfaction.



Attestation de Conformité Sanitaire

(Health compliance certificate)

Official French approval issued by the Direction Générale de la Santé (mandatory in France since 24 December 2006) concerning the general health principles applicable to materials coming into contact with water intended for human consumption.



Water Regulations Advisory Scheme

Official English approval concerning the general health principles applicable to materials coming into contact with water intended for human consumption.



The 4MS (4 Member States) standard

is a joint initiative of France, Germany, the Netherlands and the United Kingdom. Its aim is to harmonise the assessment criteria for materials and objects in contact with drinking water, in order to protect consumer health.



QB (Quality for the Construction sector) certification is a quality certification. It is issued by the Centre Scientifique et Technique du Bâtiment (CSTB) and certifies the quality of products in the construction sector, along with equipment and services intended for the construction sector. Materials that come into contact with water intended for human consumption.

KTW

DVGW KTW Data sheet

Official German approval concerning the general health principles applicable to materials coming into contact with water intended for human consumption.

W 270

DVGW W 270 data sheet

Official German approval guaranteeing that certain materials will not cause microbial contamination of drinking water (only materials which, even after prolonged contact with drinking water, do not lead to the proliferation of micro-organisms, may come into contact with water).

FDA

US Food and Drug Administration

W 543

Set of tests for assessing flexible connections (mechanical tests, etc.) used to obtain the German certificate of conformity certified by the DVGW; requirements and assessments.

NF EN 1113

STANDARD for shower hoses for sanitary fittings and water supply systems.

NFT 681-1

STANDARD for rubber seals: testing and evaluation of EPDM internal tubes for hoses.

NF EN ISO 228

STANDARD for hose threads for connection without thread seal.

NF EN ISO 7

STANDARD for hose threads for thread-sealed connections.

Fire resistance classification: Euroclasses

European classification system for reaction to fire of construction products.

E.g.: Bs3d0. (formerly class M1).

RT 2005 - RT 2012

French thermal regulations designed to set a maximum limit on the energy consumption of new buildings for heating, ventilation, air conditioning, domestic hot water production and lighting.

RoHS

Restriction of the use of certain Hazardous Substances in electrical and electronic equipment

"Restriction of the use of certain hazardous substances in electrical and electronic equipment". The European RoHS directive (2002/95/EC) aims to limit the use of hazardous substances.

REACH

Registration, Evaluation and Authorisation of chemicals

The Registration, Evaluation and Authorisation of Chemicals is a Regulation of the European Parliament and of the Council of the European Union, adopted on 18 December 2006, which modernises European legislation on chemicals and establishes a single integrated system for the registration, evaluation and authorisation of chemicals in the European Union.



ASSEMBLED HOSES

READY-TO-USE HOSES



HOSES FOR SANITARY APPLICATIONS

EZYFLEX® / SHOWERFLEX® / W-FLEX®



HOSES FOR HEATING

EZYFLEX® / EKOFLEX®



HOSES FOR AIR CONDITIONING

CLIMFLEX®



HOSES FOR SOLAR PANELS

SUNNYFLEX®



HOSES FOR INDUSTRY

QUAL'IFT®



HOSES TO ASSEMBLE



Guide to designing your hose



All the necessary components, accessories and tools:

- > Hoses
 - > Bushings
 - > Fittings
 - > Tools
 - > Accessories





ASSEMBLED HOSES

READY-TO-USE



READY-TO-USE HOSES

EZYFLEX® sanitary /SHOWERFLEX® shower /W-FLEX® drainage	Pages	Data
 Taps and general water supply EPDM hose with stainless steel braid DN08 EZYFLEX® EI EPDM hose with stainless steel braid DN12 EZYFLEX® EI 	14 16	sheets FT101 FT102
 Kitchen shower heads, mixer outlet PE hose with monofilament polyethylene braid DN08 EZYFLEX® EP 	17	FT103
 Public sector taps and general water supply Cross-linked PEX hose with stainless steel braid DN08 EZYFLEX® PEXI Cross-linked PEX hose with stainless steel braid DN12 EZYFLEX® PEXI 	18 20	FT104 FT105
 Public sector wash shower heads EPDM stainless steel braided hose with PVC coating DN10 and 12 EZYFLEX® EC 	21	FT106
 Shower White PVC hose with internal reinforcement DN10 SHOWERFLEX® PTC 	22	FT111
 Drainage PVC spiral hose DN32 and 40 W-FLEX® V Hoses for washing machines, "drain hose" and "siphon" types W-FLEX® FE 	23 24	FT121 FT122
Heating EZYFLEX® /EKOFLEX®		
 General water supply EPDM hose with stainless steel braid DN15 to 50 EZYFLEX® EI Butyl hose with stainless steel braid DN15 to 26 EZYFLEX® BI 	26 28	FT201 FT202
 Water supply for heat pumps and reversible mixed systems EPDM hose with textile braid DN15 to 50 EK0FLEX® ET Butyl hose with textile braid DN15 to 26 EK0FLEX® BT 	29 30	FT211 FT212
 Oil and hydrocarbon burner supply Nitrile NBR hose with stainless steel braid DN08 to 33 EZYFLEX® NI 	31	FT221
 Steam supply Stainless steel corrugated hose DN10 to 50 EZYFLEX® FE 	32	FT231
CLIMFLEX® air conditioning and chilled ceiling		
 Water supply for air conditioning units Heat-insulated EPDM hose with stainless steel braid DN15 to 50 CLIMFLEX® EI-C13 & EI-C19 Butyl insulated hose with stainless steel braid DN15 to 26 CLIMFLEX® BI-C13 & BI-C19 	34 36	FT301 FT302
 Water supply to chilled ceilings, chilled beams, awnings EPDM hose with stainless steel braid DN10, 12 and 15 CLIMFLEX® EI 	37	FT303
 Refrigerant lines for air conditioning - refrigeration Hose for refrigerants DN03 to 25 CLIMFLEX® PZT 	38	FT304



READY-TO-USE HOSES



SUNNYFLEX® Solar-Thermal

➤ Steam or water supply		
Corrugated stainless steel hose DN13 to 25 SUNNYFLEX® IPO Chairless steel appropriated because the investment of party IPOCALO	40	FT401
• Stainless steel corrugated hose with insulating sheath DN13 to 25 SUNNYFLEX® IPOCALO	41	FT402
➤ Two-hose connection for solar panel / DHW cylinder / heat exchanger		
• 2-hose corrugated stainless steel hose with insulating sheath DN13 to 25 SUNNYFLEX® BIPO	42	FT403
➤ Hose installation guide SUNNYFLEX®	43	FT411

QUAL'IFT® industry-specific hoses

pecific hoses for industrial use

se instattation galac solution EEX	40	11411
QUAL'IFT® industry-specific hoses		
ecific hoses for industrial use		
• Specific hose with corrugated stainless steel tube and	stainless steel braid QUAL'IFT® IPI 46	FT501
• Silicone hose with stainless steel braid QUAL'IFT® SI	47	FT502
• Nitrile NBR hose with stainless steel braid QUAL'IFT®	NI 48	FT503
• PTFE hose with stainless steel braid QUAL'IFT® TFI	49	FT504



DESIGN AND ASSEMBLEYOUR OWN HOSE!

Order your Hoses, fittings, tools and Accessories to assemble your own hose



HOSES TO ASSEMBLE

The Guide to designing your hose	50	FT600
Hoses		
 Hoses with stainless steel braid EPDM hose with stainless steel braid DN08 to 50 QUAL'IFT® EI Butyl hose with stainless steel braid DN08 to 26 QUAL'IFT® BI PEX hose with stainless steel braid DN08 to 12 QUAL'IFT® PEXI Nitrile hose with stainless steel braid DN06 to 33 QUAL'IFT® NI Silicone hose with stainless steel braid DN08 to 25 QUAL'IFT® SI 	56 57 58 59 60	FT601 FT602 FT603 FT604 FT605
 Hoses with stainless steel braid and coating EPDM stainless steel braided hose with PVC coating DN10 and 12 QUAL'IFT® EIC Nitrile hose with galvanised steel braid and PVC coating DN10 to 15 TUBOL® NGP 	61 62	FT611 FT612
 Hoses with textile braid EPDM hose with polyester braid DN08 to 50 QUAL'IFT® ET EPDM hose with polyester / glass fibre braid DN10 to 20 QUAL'IFT® ETV Butyl hose with polyester braid DN08 to 26 QUAL'IFT® BT EPDM hose with polyethylene monofilament braid DN08 QUAL'IFT® EP 	63 64 65 66	FT621 FT622 FT623 FT624
Bushings		
 Stainless steel or aluminium crimping bushings DI, DA bushing – Low-pressure crimp 	68	FT701
Fittings		
 Female fittings P fitting - Female with flat seat PSM Fitting - Female with spherical-tapered seat P-Shower fitting - Female knurled cylindrical nut 	70 71 72	FT801 FT802 FT803
 Male Fittings M fitting - Fixed male cylindrical MC fitting - Fixed male tapered MR fitting - Metric male tap 	73 74 75	FT811 FT812 FT813
Dual-taper FittingsMB fitting - Dual-taper for copper tube	76	FT821
 Angled Fittings RCP fitting - Female 90° angled with flat seat RCPS fitting - Female 90° angled with spherical-tapered seat 	77 78	FT831 FT832




HOSES TO ASSEMBLE

	Pitting.			
	Fittings			
\ IIn	ion fittings			
7011	 ion fittings UMM fitting - Male-Male union with flat-seat UMF fitting - Male-Female union with flat-seat UMSM fitting - Male-male union with spherical-taper UMSF fitting - Male-female union with spherical-tape 		79 80 81 82	FT841 FT842 FT843 FT844
➤ Qu	ick-Connect Fittings			
	• RR fitting - Quick-connect straight		83	FT851
	RRC fitting - Quick-connect angled		84	FT852
➤ Ga	skets		85	FT861
	Tools			
	• SMS10-20 manual site crimper for DN08 to 20 hoses		88	FT901
	• K200 portable electric crimper for hoses DN08 to 20		89	FT902
	• K300 portable electric crimper for hoses DN08 to 33		90	FT903
	 M200 and M400 cutting machines 		91	FT904
	Accessories			
	• Insulation FC		94	FT911
	• Fireproof sleeving SILITUBE® X		96	FT912
	Heat protection sheath SILIGAINE® 15C3		97	FT913
	 Kit for keeping hoses frost-free STOPGEL® 		98	FT914

RECOMMENDATIONS FOR THE USE OF HOSES AND TECHNICAL FORM

100
102
103
110





SANITARY SHOWER DRAINAGE

Sanitary EZYFLEX®
Shower

SHOWERFLEX®

Drainage W-FLEX®

	Pages	Data sheets
▶ Taps and general water supply		Sneets
• EPDM hose with stainless steel braid DN08 EZYFLEX® EI	14	FT101
• EPDM hose with stainless steel braid DN12 EZYFLEX® EI	16	FT102
➤ Kitchen shower heads, mixer outlet		
PE hose with stainless steel braid DN08 EZYFLEX® EP	17	FT103
➤ Public sector taps and general water supply		
Cross-linked PEX hose with stainless steel braid DN08 EZYFLEX® PEXI	18	FT104
 Cross-linked PEX hose with stainless steel braid DN12 EZYFLEX® PEXI 	20	FT105
▶ Public sector wash shower heads		
• EPDM stainless steel braided hose with PVC coating DN10 and 12 EZYFLEX® EC	21	FT106
> Shower		
White PVC hose with internal reinforcement DN10 SHOWERFLEX® PTC	22	FT111
➤ Drainage		
	22	FT121
PVC spiral hose DN32 and 40 W-FLEX® V	23	
 Hoses for washing machines, "drain hose" and "siphon" types W-FLEX® FE 	24	FT122

EZYFLEX® EI EPDM hose with stainless steel braid DN08







Sanitary

Taps and sanitary appliances



- EPDM tube according to EN 681-1 type WB
- AISI 304 stainless steel braid
- Nickel-plated brass fittings
- Stainless steel crimping bushings

Sealing:

- Flat gasket on flat seat
- 0-ring on metric male thread
- Barbed fitting for smooth tube for dual-taper fitting

Standard lengths:

150, 300, 500, 700, 1000 mm

▶ Application:

Hot and cold water supply for taps, mixers and sanitary appliances

▶ Technical data



Maximum temperature +90°C (peaks to +110°C)



Max operating pressure 16 bar



8.5 x 12 mm (DN08)



Minimum bending radius 48 mm

CUSTOM OFFER

- Specific length: **150 mm to over 10,000 mm**MOQ depending on the desired length
- ▶ Customisable fittings: diameter, material, etc.
- Customisable packaging: contact us

Taps

▶ Assembled hoses / References & Configurations

Reference	Hose	Fitting 1 / Thread		Fitting 1 / Thread		Fitting 1 / Thread Fitting 2 / Thre	
EI08P1M10					M10x100		
EI08P1M11		Female	3/8"	Short male	M11x100		
EI08P1M12					M12x100		
EI08P2M10			1/2"		M10x100		
EI08P1M10					M10x100		
EI08P1M11		Female	3/8"	Long male	M11x100		
EI08P1M12					M12x100		
EI08P2M10			1/2"		M10x100		





- ➤ Specific length: **150 mm to over 10,000 mm**MOQ depending on the desired length
- ▶ Packaging customisation → Contact us
- Customisable fittings Diameter, Material, etc.

Sanitary appliances

➤ Assembled hoses / References & Configurations

Reference	Hose	Fitting 1 / Thread		Fitting 1 / Thread Fitting		ing 2 / Thread	
EI08P1M1		Female		3/8"		3/8"	
EI08P2M2			1/2"	Male	1/2"		
EI08P4M4			3/4"		3/4"		
EI08P1P1		Female	3/8"		3/8"		
EI08P2P2			1/2"	Female	1/2"		
EI08P4P4			3/4"		3/4"		
EI08P1C1		3/8" Female 1/2" 3/4"		3/8"		3/8"	
EI08P2C2				Angled	1/2"		
EI08P4C4			3/4"		3/4"		
EI08M1B1		Male	3/8" Male 1/2"	3/8"		Ø10 mm	
EI08M2B2				Dual-taper	Ø12 mm		
EI08M4B3	1247		3/4"		Ø14 mm		
EI08P1B1			3/8"		Ø10 mm		
EI08P2B2		Female	1/2"	Dual-taper	Ø12 mm		
EI08P4B3			3/4"		Ø14 mm		
EI08B1B1		Dual-taper	Ø10 mm		Ø10 mm		
EI08B2B2			Dual-taper	Dual-taper Ø12 mm Du	Dual-taper	Ø12 mm	
EI08B3B3			Ø14 mm		Ø14 mm		

EZYFLEX® EI EPDM hose with stainless steel braid DN12







SanitarySanitary appliances

▶ Composition:

- EPDM tube according to EN 681-1 type WB
- AISI 304 stainless steel braid
- Nickel-plated brass fittings
- Stainless steel crimping bushings

▶ Sealing:

• Flat gasket on flat seat

Standard lengths:

300, 500, 700, 1000 mm

► Application:

Hot and cold water supply for sanitary appliances

▶ Technical data



Maximum temperature +90°C (peaks to +110°C)



Max operating pressure 16 bar



12 x 18 mm (DN12)



Minimum bending radius 72 mm

CUSTOM OFFER

- ➤ Specific length: **150 mm to over 10,000 mm**MOQ depending on the desired length
- Customisable fittings: diameter, material, etc.
- ► Customisable packaging: contact us

▶ **Assembled hoses /** References & Configurations

Reference	Hose	Fitting 1 / Thread		Fitting 1 / Thread		Fitting 2 /	Thread
EI12P2P2		Female	1/2"		1/2"		
EI12P2P4			Female	1/2"	Female	3/4"	
EI12P4P4			3/4"		3/4"		
EI12P2M2		Female		1/2"		1/2"	
EI12P4M2			3/4"	Male	1/2"		
EI12P4M4			3/4"		3/4"		
EI12P2C2				1/2"	Angled	1/2"	
EI12P4C4		Female	3/4"		3/4"		











Composition:

- EPDM tube according to EN 681-1 type WB
- Monofilament polyethylene braid (white or black)
- Nickel-plated brass fittings
- Shower head-side anti-twist system
- Stainless steel crimping bushings

▶ Sealing:

- Flat gasket on flat seat
- 0-ring on metric male thread

> Standard lengths:

1250, 1500, 2000 mm

► Application:

Water supply for kitchen shower heads, mixer tap outlet

▶ Technical data



Maximum temperature +80°C



Max operating pressure 10 bar



8.5 x 12 mm (DN08)



Minimum bending radius $48\ mm$



- Specific length: **150 mm to over 10,000 mm**MOQ depending on the desired length
- ▶ Customisable fittings: diameter, material, etc.
- ▶ Customisable packaging: contact us

➤ Assembled hoses / References & Configurations

Reference	Hose	Fitting 1 / Thread		Fitting 2 /	Thread
EP08D2M15		Female tapered self-turning	1/2"	Short male	M15x100









Sanitary

Sanitary appliances and taps for the public sector and hospitals

▶ Composition:

- PEX tube
- AISI 304 stainless steel braid
- Nickel-plated brass fittings
- Stainless steel crimping bushings

▶ Sealing:

- Flat gasket on flat seat
- 0-ring on metric male thread
- Barbed fitting for smooth tube for dual-taper fitting

Standard lengths:

150, 300, 500, 700, 1000 mm

► Application:

Hot and cold water supply for taps, mixers and sanitary appliances for the public sector and hospitals

▶ Technical data



Maximum temperature +90°C



Max operating pressure 10 bar



8.2 x 11.7 mm (DN08)



Minimum bending radius 35 mm



Chlorine shock treatment possible

CUSTOM OFFER

- ➤ Specific length: **150 mm to over 10,000 mm**MOQ depending on the desired length
- Customisable fittings: diameter, material, etc.
- ▶ Customisable packaging: contact us

Taps

▶ **Assembled hoses /** References & Configurations

Reference	Hose	Fitting 1 / Thread		Fitting 2 / Thread	
XI08P1M10				Short male	M10x100
XI08P1M11		Famala	3/8"		M11x100
XI08P1M12		Female			M12x100
XI08P2M10			1/2"		M10x100
XI08P1M10	Female				M10x100
XI08P1M11		3/8"		M11x100	
XI08P1M12		remale		Long male	M12x100
XI08P2M10			1/2"		M10x100



- ▶ Specific length: **150 mm to over 10,000 mm** MOQ depending on the desired length
- Customisable fittings: diameter, material, etc.
- ► Customisable packaging: contact us

Sanitary appliances

▶ **Assembled hoses /** References & Configurations

Reference	Hose	Fitting	ງ 1 / Thread	Fitting 2 / Thread	
XI08P1M1			3/8"		3/8"
XI08P2M2		Female	1/2"	Male	1/2"
XI08P4M4			3/4"		3/4"
XI08P1P1		_	3/8"		3/8"
XI08P2P2		Female	1/2"	Female	1/2"
XI08P4P4			3/4"		3/4"
XI08P1C1			3/8"	Angled	3/8"
XI08P2C2		Female	1/2"		1/2"
XI08P4C4			3/4"		3/4"
XI08M1B1		Male	3/8"	Dual-taper	Ø10 mm
XI08M2B2			1/2"		Ø12 mm
XI08M4B3			3/4"		Ø14 mm
XI08P1B1	=======================================		3/8"		Ø10 mm
XI08P2B2		Female	1/2"	Dual-taper	Ø12 mm
XI08P4B3			3/4"		Ø14 mm
XI08B1B1			Ø10 mm		Ø10 mm
XI08B2B2		Dual-taper	Ø12 mm	Dual-taper	Ø12 mm
XI08B3B3			Ø14 mm		Ø14 mm

EZYFLEX® **PEXI**PEX hose with stainless steel braid DN12







for the public sector and hospitals

▶ Composition:

- PEX tube
- AISI 304 stainless steel braid
- Nickel-plated brass fittings
- Stainless steel crimping bushings

▶ Sealing:

• Flat gasket on flat seat

Standard lengths:

300, 500, 700, 1000 mm

► Application:

Hot and cold water supply for public sector and

▶ Technical data



Maximum temperature +90°C



Max operating pressure 10 bar



12 x 18 mm (DN12)



Minimum bending radius 65 mm

CUSTOM OFFER

- Specific length: 150 mm to over 10,000 mm MOQ depending on the desired length
- Customisable fittings: diameter, material, etc.
- Customisable packaging: contact us

> Assembled hoses / References & Configurations

Reference	Hose	Fitting 1 /	Thread	Fitting 2 / Thread	
XI12P2P2			1/2"	Female	1/2"
XI12P2P4		Female	1/2"		3/4"
XI12P4P4			3/4"		3/4"
XI12P2M2	Female	Female	1/2"	Male	1/2"
XI12P4M2			3/4"		1/2"
XI12P4M4			3/4"		3/4"
XI12P2C2		Female	1/2"	- Angled	1/2"
XI12P4C4			3/4"		3/4"

EZYFLEX® **EC**EPDM hose with stainless steel braid with PVC coating DN10 and 12







► Composition:

- EPDM tube according to EN 681-1 type WB
- AISI 304 stainless steel braid
- Smooth crystal-clear PVC exterior coating
- Nickel-plated brass fittings
- Shower head-side anti-twist system
- Stainless steel crimping bushings

Sealing:

- Flat gasket on flat seat
- 0-ring on metric male thread

> Standard lengths:

Custom-made

Application:

Hot and cold water supply wash shower heads for the public sector and hospitals

Technical data



Maximum temperature +60°C



Max operating pressure 10 bar



9,5 x 16 mm (DN10) 12 x 20 mm (DN12)



Min bending radius 60 mm (DN10) 72 mm (DN12)



This hose can be cleaned with all detergents

CUSTOM OFFER

- Specific length: 150 mm to over 10,000 mm MOQ depending on the desired length
- Customisable fittings: diameter, material, etc.
- Customisable packaging: contact us

▶ **Assembled hoses /** References & Configurations

Reference	DN (mm)	Hose	Fitting 1 /	Thread	Fitting 2 / Thread	
EC10P2D2	10		Female	1/2"	Female	1/2"
EC12P2D2	12		remate	1/2	Self-turning	1/2
EC10D2M15	10		Female Self-turning	1/2"	Male	15x100
EC10P1P1	10	10	Female	3/8"	Female	3/8"
EC10P2P2	10			1/2"		1/2"
EC12P2P2	10			1/2		1/2
EC12P4P4	12	12		3/4"		3/4"
EC10P1M1	10			3/8"		3/8"
EC10P2M2	10		Female	1/2"	Male	1/2"
EC12P2M2	12		remale	1/2	iviale	1/2
EC12P4M4	12	2		3/4"		3/4"









Composition:

- White PVC tube with internal braided polyester thread reinforcement
- Nickel-plated brass fittings
- Stainless steel crimping bushings

▶ Sealing:

• Flat gasket on flat seat (optional)

Standard lengths:

1250, 1500, 2000 mm

► Application:

Hot and cold water supply of shower heads after taps

Technical data



Maximum temperature +60°C



Max operating pressure 10 bar



9 x 15 mm (DN10)

CUSTOM OFFER

- Specific length: **150 mm to over 10,000 mm**MOQ depending on the desired length
- ▶ Customisable fittings: diameter, material, etc.
- ▶ Customisable packaging: contact us

▶ **Assembled hoses /** References & Configurations

Reference	Hose	Fitting 1 /	Fitting 1 / Thread		Thread
PT10P2P2		Female knurled cylindrical	1/2"	Female knurled cylindrical	1/2"
PT10P2D2		Female knurled cylindrical	1/2"	Female tapered self-turning	1/2"
PT10D2D2		Female tapered self-turning	1/2"	Female tapered self-turning	1/2"



W-FLEX® V Spiral PVC hose DN32 and 40



➤ Composition:

- Spiral PVC tube
- PVC fittings for gluing to the tube with PVC or silicone adhesive
- Screw-on fittings

> Standard lengths:

Custom-made

► Application:

Water drainage for bidets, washbasins, sinks, baths and other sanitary appliances

▶ Technical data



Maximum temperature +60°C



25 x 32 mm (DN32) 32 x 40 mm (DN40)

🚺 CUSTOM OFFER

- Specific length: 150 mm to over 10,000 mm MOQ depending on the desired length
- Customisable fittings: diameter, material, etc.
- Customisable packaging: contact us

Reference	DN (mm)	Hose	Fitting 1	Fitting 2
V1VB1VT1	32	haranaanaanaanaanaan E		
V2VB2VT2	40		Male glue-on	Female screw-on
V1VB1VB1	32			
V1VB2VB2	40			Male glue-on
V1VB1VBF1	32			
V1VB2VBF2	40			Female glue-on
V1VBF1VT1	32		F 1	F 1
V2VBF2VT2	40	анимания принципания	Female glue-on	Female screw-on

▶ Hoses to assemble / Design your own hose!

▶ **Assembled hoses /** References & Configurations

Reference	DN (mm)	Name	Name
V1	32	PVC roll	
V2	40	Length 20 m	
VB1	32		
VB2	40	Glue-on end-pieces	
VBF1	32		
VBF2	40	Glue-on female end-pieces	
VT1	32	6 ()	
VT2	40	Screw-on female end-pieces	





DrainageWashing machines, drain hoses and siphons



Drainage hose for washing machines or dishwashers

▶ **Assembled hoses /** References & Configurations

Reference	DN (mm)	Fittings
FE20PP	20	Flexible push-in heat-sealed end pieces

▶ Composition:

- Corrugated PP tube
- EPDM thermoplastic rubber fittings
- > Standard lengths:

1500 mm

▶ Technical data



Maximum temperature

+95°C



Hose type "drain hose" for bidets, washing machines or dishwashers

▶ **Assembled hoses /** References & Configurations

Reference	DN (mm)	Fittings
FE20PP-EX	20	Flexible push-in heat-sealed end pieces



- Corrugated PP tube
- EPDM thermoplastic rubber fittings
- Standard lengths (min / max):

800 / 2700 mm, 1200 / 4000 mm

▶ Technical data



Maximum temperature

+95°C



Stretch



"Siphon" type hose for bidets, washbasins and sinks

> Assembled hoses / References & Configurations

			9	
Reference	DN (mm)	Fitting 1 / Thr	ead	Fitting 2
FE33P6M32	33	Female swivel nut	1"1/4	Male PVC glue-on Ø 32 mm
FE40P7M40	40	Flexible push-in heat-sealed end pieces	1"1/2	Male PVC glue-on Ø 40 mm

Composition:

- PVC hose
- PVC swivel nut fitting and glue-on male end piece
- Standard lengths (min / max):

350 / 700 mm

▶ Technical data



Maximum temperature

+90°C




Stretch



IFT Groupe Omerin SAS Zone Industrielle – F 63600 Ambert Tel: +33 (0)4 73 82 32 33

ift@omerin.com



	Pages	Data
▶ General water supply		sheets
 EPDM hose with stainless steel braid DN15 to 50 EZYFLEX® EI 	26	FT201
Butyl hose with stainless steel braid DN15 to 26 EZYFLEX® BI	28	FT202
Water supply for heat pumps and reversible mixed systems		
 EPDM hose with textile braid DN15 to DN50 EKOFLEX® ET 	29	FT211
Butyl hose with textile braid DN15 to DN26 EKOFLEX® BT	30	FT212
➤ Oil and hydrocarbon burner supply		
Nitrile NBR hose with stainless steel braid DN08 to 33 EZYFLEX® NI	31	FT221
➤ Steam supply		
 Corrugated stainless steel hose DN10 to 50 EZYFLEX® FE 	32	FT231



EZYFLEX® **EI**EPDM hose with stainless steel braid DN15 to 50







HeatingHeating appliances



▶ Composition:

- EPDM tube according to EN 681-1 type WB
- AISI 304 stainless steel braid
- Brass fittings (except nickel-plated elbow DN20 to 40)
- Stainless steel crimping bushings DN15 to 33 and aluminium DN40 and 50

▶ Sealing:

- Flat gasket on flat seat (optional)
- Metal / Metal for spherical-tapered seat (for more information, see paragraph "Special features of spherical-tapered fittings")

> Standard lengths:

300, 500, 700, 1000 mm

▶ Application:

Hot and cold water supply for heating appliances

▶ Technical data



Maximum temperature +90°C (peaks to +110°C)



Max operating pressure 16 Bar (DN15)



16 Bar (DN15) 10 Bar (DN20 and 26) 6 Bar (DN33 to 50)



15 x 22 mm (DN15) 20 x 28 mm (DN20) 26 x 35 mm (DN26) 33 x 43 mm (DN33) 40 x 50 mm (DN40) 50 x 63 mm (DN50)

CUSTOM OFFER

- Specific length: 150 mm to over 10,000 mm MOQ depending on the desired length
- Customisable fittings: diameter, material, etc.
- Customisable packaging: contact us

➤ Assembled hoses / References & Configurations

Reference		DN (mm)	Hose	Fitting 1 Thread		Fitting 1 Thread		Fitting 1 Thread		Fittin Thre	ig 2 ead	Bending radius
EI15P2M2		15			1/2"		1/2"	00				
EI15P4M4	-	15			3/4"		3/4"	88				
EI20P4M4	QB QUALITY FOR BUILDINGS	20			3/4"		3/4"	112				
EI26P5M5	QB QUALITY FOR BUILDINGS	26		Female	1"	Male	1"	140				
EI33P6M6	-	33			1"1/4		1"1/4	172				
EI40P7M7	-	40			1"1/2		1"1/2	392				
EI50P8M8	-	50			2"		2"	488				
EI15P2P2		4.5			1/2"	Female	1/2"	88				
EI15P4P4	-	15			3/4"		3/4"					
EI20P4P4	QB QUALITY FOR BUILDINGS	20			3/4"		3/4"	112				
EI26P5P5	QB QUALITY FOR BUILDINGS	26		Female	1"		1"	140				
El33P6P6	-	33			1"1/4		1"1/4	172				
EI40P7P7	-	40			1"1/2		1"1/2	392				
EI50P8P8	-	50			2"		2"	488				



► **Assembled hoses /** References & Configurations

Reference		DN (mm)	Hose	Fittin Thre		Fittin Thre		Bending radius
EI15P2C2		15			1/2"		1/2"	88
EI15P4C4	-	15			3/4"		3/4"	112
EI20P4C4	QB QUALITY FOR BUILDINGS	20*		Female	3/4"	Angled	3/4"	112
EI26P5C5	QB QUALITY FOR BUILDINGS	26*			1"		1"	140
EI33P6C6	-	33*	101		1"1/4		1"1/4	172
EI40P7C7	-	40*	-		1"1/2		1"1/2	392

 $^{^{*}}$ Female nickel-plated brass angled fitting

➤ Assembled hoses / References & Configurations

Reference		DN (mm)	Hose	Fittin Thre		Fittir Thre		Bending radius
EI15S2S2	-	15			1/2"		1/2"	88
EI15S4S4	QB QUALITY FOR BUILDINGS	15**		Female	0./4"	Female	0.//!!	88
EI20S4S4	QB QUALITY FOR BUILDINGS	20		spherical- tapered	3/4"	spherical- tapered	3/4"	112
EI26S5S5	QB QUALITY FOR	26			1"		1"	140

^{**} Gasket integrated into fittings for DN15 hoses with 3/4" thread





EZYFLEX® BI Butyl hose with stainless steel braid DN15 to 26

HeatingHeating appliances



▶ Assembled hoses / References & Configurations

▶ Composition:

- Butyl tube
- AISI 304 stainless steel braid with double blue edging
- Brass fittings (except nickel-plated brass elbow DN20 and 26)
 Stainless steel crimping bushings

▶ Sealing:

• Flat gasket on flat seat (optional)

> Standard lengths: 300, 500, 700, 1000 mm

300, 300, 700, 1000

Application:

Hot and cold water supply for heating appliances

▶ Technical data



Maximum temperature +90°C (peaks to +110°C)



Max operating pressure 16 Bar (DN15) 10 Bar (DN20 and 26)



15 x 22 mm (DN15) 20 x 28 mm (DN20) 26 x 35 mm (DN26)



Oxygen barrier according to DIN 4726 preventing the formation of sludge, micro-organisms and algae

O CUSTOM OFFER

- ➤ Specific length: **150 mm to over 10,000 mm**MOQ depending on the desired length
- Customisable fittings: diameter, material, etc.
- Customisable packaging: contact us

Reference	DN (mm)	Hose	Fittin Thre	g 1 ad	Fittin Thre	g 2 ad	Bending radius (mm)
BI15P2M2	15			1/2"		1/2"	00
BI15P4M4	15		Fl.	3/4"	Mala	3/4"	88
BI20P4M4	20		Female	3/4"	Male	3/4"	112
BI26P5M5	26		1"	1"	140		
BI15P2P2	1.5		1/2"	1/2"	88		
BI15P4P4	15	Female Female	3/4"	88			
BI20P4P4	20		i emate	3/4"	Female	3/4"	112
BI26P5P5	26			1"		1"	140
BI15P2C2	1.5			1/2"		1/2"	00
BI15P4C4	15			3/4"		3/4"	88
BI20P4C4	20*		Female	3/4"	Angled	3/4"	112
BI26P5C5	26*	W.		1"		1"	140

^{*}Female nickel-plated brass elbow fitting



EKOFLEX® ET EPDM hose with textile braid DN15 to 50









➤ **Assembled hoses /** References & Configurations

| _... |

▶ Composition:

- EPDM tube according to EN 681-1 type WB
- Textile braid
- Brass fittings (except nickel-plated brass elbow DN20 and 26)
- Stainless steel crimping bushings DN15 to 33 and aluminium DN40 and 50

▶ Sealing:

- Flat gasket on flat seat (optional)
- Standard lengths:

300, 500, 700, 1000 mm

Application:

Hot and cold water supply for heat pumps. Can be fitted onto mixed reversible installations

> Technical data



Maximum temperature +90°C (peaks to +110°C)

Max operating pressure



16 Bar (DN15) 10 Bar (DN20 and 26) 6 Bar (DN33 to 50)



15 x 22 mm (DN15) 20 x 28 mm (DN20) 26 x 35 mm (DN26) 33 x 43 mm (DN33) 40 x 50 mm (DN40)

50 x 63 mm (DN50)

CUSTOM OFFER

1"1/4

1"1/2

1"1/4

1"1/2

172

392

- Specific length: **150 mm to over 10,000 mm**MOQ depending on the desired length
- Customisable fittings: diameter, material, etc.
- ► Customisable packaging: contact us

Reference	DN (mm)	Hose	Fittin Thre		Fittin Thre		Bending radius (mm)
ET15P2M2	1.5			1/2"		1/2"	00
ET15P4M4	15			3/4"		3/4"	88
ET20P4M4	20			3/4"		3/4"	112
ET26P5M5	26		Female	1"	Male	1"	140
ET33P6M6	33	***************************************		1"1/4		1"1/4	172
ET40P7M7	40			1"1/2		1"1/2	392
ET50P8M8	50			2"		2"	488
ET15P2P2	15			1/2"		1/2"	88
ET15P4P4	13			3/4"		3/4"	00
ET20P4P4	20			3/4"		3/4"	112
ET26P5P5	26		Female	1"	Female	1"	140
ET33P6P6	33			1"1/4		1"1/4	172
ET40P7P7	40			1"1/2		1"1/2	392
ET50P8P8	50			2"		2"	488
ET15P2C2	1.5			1/2"		1/2"	00
ET15P4C4	15		Female	3/4"		3/4"	88
ET20P4C4	20*		remate	3/4"	Angled	3/4"	112
ET26P5C5	26*		-	1"		1"	140
	1			I			

^{*}Female nickel-plated brass elbow fitting

33*

40*

ET33P6C6

ET40P7C7



EKOFLEX® BT Butyl hose with textile braid DN15 to 26

Heating Heat pumps



▶ Composition:

- Butyl tube
- Textile braid with double blue edging
- Brass fittings (except nickel-plated brass elbow DN20 and 26)
- Stainless steel crimping bushings

▶ Sealing:

• Flat gasket on flat seat (optional)

Standard lengths:

300, 500, 700, 1000 mm

► Application:

Hot and cold water supply for heat pumps. Can be installed on mixed reversible installations

> Technical data



Maximum temperature +90°C (peaks to +110°C)



Max operating pressure 16 Bar (DN15) 10 Bar (DN20 and 26)



6 Bar (DN33 to 50) 15 x 22 mm (DN15)



20 x 28 mm (DN20) 26 x 35 mm (DN26)



Oxygen barrier according to DIN 4726 prevents the formation of sludge, micro-organisms and algae

O CUSTOM OFFER

- ➤ Specific length: **150 mm to over 10,000 mm**MOQ depending on the desired length
- Customisable fittings: diameter, material, etc.
- Customisable packaging: contact us

➤ **Assembled hoses /** References & Configurations

Reference	DN (mm)	Hose	Fittin Thre		Fittin Thre		Bending radius
BT15P2M2	15			1/2"		1/2"	00
BT15P4M4	15		F	3/4"	Mala	3/4"	88
BT20P4M4	20		Female	3/4"	Male	3/4"	112
BT26P5M5	26			1"		1"	140
DT15D0D0				1/2"		1/2"	88
BT15P2P2	15			1/2"		1/2"	88
BT15P4P4			Female	3/4"	Female	3/4"	88
BT20P4P4	20			3/4"		3/4"	112
BT26P5P5	26			1"		1"	140
BT15P2C2	15			1/2"		1/2"	88
BT15P4C4	15		Famala	3/4"	الم ما الم ما	3/4"	88
BT20P4C4	20*		Female	3/4"	Angled	3/4"	112
BT26P5C5	26*			1 <i>"</i>		1"	140

*Female nickel-plated brass elbow fitting



EZYFLEX® NI Nitrile NBR hose with stainless steel braid **DN08 to 33**

HeatingOil and hydrocarbon burners



▶ Composition:

- Nitrile NBR tube
- AISI 304 stainless steel braid with blue or yellow edging
- Brass fittings (nickel-plated brass for angled fitting)
- Stainless steel crimping bushings

• Metal / Metal on spherical-tapered seat

Standard lengths:

300, 500, 700, 1000 mm

Application:

Compressed air, gas oil, etc. supply for oil and hydrocarbon burners

▶ Technical data



Maximum temperature +90°C



Max operating pressure 16 Bar (DN08 and 15) 10 Bar (DN20) 6 Bar (DN26 and 33)



7.7 x 12 mm (DN08) 20 x 28 mm (DN20) 9.5 x 14 mm (DN10) 26 x 35 mm (DN26) 12 x 18 mm (DN12) 33 x 43 mm (DN33) 15 x 22 mm (DN15)

CUSTOM OFFER

- ► Specific length: 150 mm to over 10,000 mm MOQ depending on the desired length
- Customisable fittings: diameter, material, etc.
- Customisable packaging: contact us

➤ **Assembled hoses /** References & Configurations

Reference	DN (mm)	Hose	Fitting 1 /	Thread	Fitting 2 / T	hread	Bending radius
NI08S0S0				1/4"		1/4"	
NI08S0S1	08			1/4"		3/8"	48
NI08S1S1				3/8"		3/8"	
NI10S1S1	10		Female	3/8"	Female	3/8"	60
NI12S2S2	12		spherical	1/2"	spherical	1/2"	72
NI15S2S2	15	()	tapered	1/2"	tapered	1/2"	88
NI20S4S4	20			3/4"		3/4"	112
NI26S5S5	26			1"	1	1"	140
NI33S6S6	33			1"1/4		1"1/4	172
NI08S0Y0				1/4"		1/4"	
NI08S0Y1	08		Female spherical tapered	1/4"		3/8"	48
NI08S1Y1				3/8"		3/8"	
NI10S1Y1	10			3/8"	Male	3/8"	60
NI12S2Y2	12			4 /0"	tapered	4 /0"	72
NI15S2Y2	15		tapereu	1/2"	_	1/2"	88
NI20S4Y4	20			3/4"		3/4"	112
NI26S5Y5	26			1"		1"	140
NI33S6Y6	33			1"1/4		1"1/4	172
NI08S0W0				1/4"		1/4"	
NI08S0W1	00			1/4"		3/8"	/0
NI08S1W0	08			3/8"		1/4"	48
NI08S1W1		_	Female	3/8"	Angled	3/8"	
NI10S1W1	10		spherical	3/8"	spherical	3/8"	60
NI12S2W2	12	Communication of the Communica	tapered	1 /0"	tapered	1 /0"	72
NI15S2W2	15			1/2"		1/2"	88
NI20S4W4	20			3/4"		3/4"	112
NI26S5W5	26			1"		1"	140
NI33S6W6	33			1"1/4		1"1/4	172



IFT Groupe Omerin SAS Zone Industrielle – F 63600 Ambert Tel: +33 (0)4 73 82 32 33 ift@omerin.com

www.flexibles.com

Heating Steam supply



- AISI 304L stainless steel corrugated tube
- AISI 303 stainless steel fittings
- AISI 303 stainless steel fittings welded under argon

Standard lengths: (min / max)

75/130 mm, 100/200 mm, 200/400 mm, 260/520 mm, 500/1000 mm, 750/1500 mm, 1000/2000 mm

► Application:

Steam, hot and cold water supply for heating appliances

► Technical data



Maximum temperature +90°C

Maximum operating pressure for gas **0.5 Bar**



Max operating pressure for water 10 Bar (DN10) 8 Bar (DN15, 20, 26) 5 Bar (DN33, 40, 50)



Can stretch up to twice the initial length

CUSTOM OFFER

- ➤ Specific length: **150 mm to over 10,000 mm**MOQ depending on the desired length
- Customisable fittings: diameter, material, etc.
- ▶ Customisable packaging: contact us

> Assembled hoses / References & Configurations

Reference	DN (mm)	Hose		tting 1 hread	Fitting 2 Thread		
FE10P1M1	10			3/8"		3/8"	
FE15P2M2	15			1/2"		1/2"	
FE15P4M2	15		3/4"		1/2"		
FE20P4M4	20	Female	3/4"	Male	3/4"		
FE26P5M5	26		Female	1"	Mate	1"	
FE33P6M6	33			1"1/4		1"1/4	
FE40P7M7	40			1"1/2		1"1/2	
FE50P8M8	50			2"		2"	
FE15P2P2	15	**************************************		1/2"		1/2"	
FE20P4P4	20		Female	3/4"	Female	3/4"	
FE26P5P5	26			1"		1"	





AIR CONDITIONING CHILLED CEILING

CLIMFLEX®

	Pages	Data sheets
▶ Water supply for air conditioning units		
 Heat-insulated EPDM hose with stainless steel braid DN15 to 50 CLIMFLEX® EI-C13 & EI-C19 	34	FT301
Butyl insulated hose with stainless steel braid DN15 to 26 CLIMFLEX® BI-C13 & BI-C19	36	FT302
▶ Water supply for chilled ceilings, chilled beams, velums		
• EPDM hose with stainless steel braid DN10, 12 and 15 CLIMFLEX® EI	37	FT303
► Refrigerant lines for air conditioning - refrigeration		
Hose for refrigerants DN03 to 25 CLIMFLEX® PZT	38	FT304









Air conditioning Air conditioning units



▶ Composition:

- EPDM tube according to EN 681-1 type WB
- AISI 304 stainless steel braid
- Brass fittings (except nickel-plated elbow DN20 to 40)
- Stainless steel crimping bushings
- Thermal insulation Euroclass B S3D0 thickness 13 or 19 mm
- Optional cups

Sealing:

- Flat gasket on flat seat (optional)
- Metal / Metal for spherical-tapered seat (for more information, see paragraph "Special features of spherical-tapered fittings")

Standard lengths:

300, 500, 700, 1000 mm

► Application:

Hot and chilled water supply for "fan coil heat pump - cassette" type terminal air conditioning units

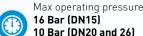
▶ Technical data

Minimum temperature



Maximum temperature

+90°C (peaks to +110°C)



16 Bar (DN15) 10 Bar (DN20 and 26) 6 Bar (DN33 to 50)



Glycol water flow rate up to 40% (for larger capacities, contact us)

Diameters excluding thermal insulation



15 x 22 mm (DN15) 20 x 28 mm (DN20) 26 x 35 mm (DN26) 33 x 43 mm (DN33) 40 x 50 mm (DN40) 50 x 63 mm (DN50)

CUSTOM OFFER

- ► Specific length: 150 mm to over 10,000 mm MOQ depending on the desired length
- Customisable fittings: diameter, material, etc.
- ▶ Customisable packaging: contact us

► Assembled hoses / References & Configurations

Reference 13 mm thermal insulation	Reference 19 mm thermal insulation		DN (mm)	Hose		Fitting 1 Thread		j 2 id	Bending radius
EI15P2M2-C13	EI15P2M2-C19		4.5			1/2"		1/2"	00
EI15P4M4-C13	EI15P4M4-C19	-	15			3/4"		3/4"	88
EI20P4M4-C13	EI20P4M4-C19	QB QUALITY FOR BUILDINGS	20			3/4"		3/4"	112
EI26P5M5-C13	EI26P5M5-C19	QB QUALITY FOR BUILDINGS	26		Female	1"	Male	1"	140
El33P6M6-C13	El33P6M6-C19	-	33	, , , , , , , , , , , , , , , , , , , ,		1"1/4		1"1/4	172
EI40P7M7-C13	EI40P7M7-C19	-	40			1"1/2		1"1/2	392
EI50P8M8-C13	EI50P8M8-C19	-	50			2"		2"	488
EI15P2P2-C13	EI15P2P2-C19		4.5			1/2"		1/2"	
EI15P4P4-C13	EI15P4P4-C19	-	15			3/4"		3/4"	88
El20P4P4-C13	EI20P4P4-C19	QUALITY FOR BUILDINGS	20			3/4"		3/4"	112
El26P5P5-C13	EI26P5P5-C19	QB QUALITY FOR BUILDINGS	26		Female	1"	Female	1"	140
El33P6P6-C13	El33P6P6-C19	-	33			1"1/4		1"1/4	172
EI40P7P7-C13	EI40P7P7-C19	-	40			1"1/2		1"1/2	392
EI50P8P8-C13	EI50P8P8-C19	-	50			2"		2"	488



▶ **Assembled hoses /** References & Configurations

Reference 13 mm thermal insulation	Reference 19 mm thermal insulation		DN (mm)	Hose	Fitting 1 Thread				Bending radius (mm)
EI15P2C2-C13	EI15P2C2-C19		1.5			1/2"		1/2"	00
EI15P4C4-C13	EI15P4C4-C19	-	15			3/4"		3/4"	88
EI20P4C4-C13	EI20P4C4-C19	QB QUALITY FOR BUILDINGS	20*	-		3/4		3/4	112
EI26P5C5-C13	EI26P5C5-C19	QB QUALITY FOR BUILDINGS	26*		Female	1"	Angled	1"	140
EI33P6C6-C13	El33P6C6-C19	-	33*			1"1/4		1"1/4	172
EI40P7C7-C13	EI40P7C7-C19	-	40*	4		1"1/2		1"1/2	392

^{*} Female nickel-plated brass angled fitting

▶ **Assembled hoses /** References & Configurations

Reference 13 mm thermal insulation	Reference 19 mm thermal insulation		DN (mm)	Hose	Fitting Threa		Fitting Threa		Bending radius
EI15S2S2-C13	EI15S2S2-C19	-	15			1/2"		1/2"	00
EI15S4S4-C13	EI15S4S4-C19	QB QUALITY FOR BUILDINGS	15**		Female	0//"	Female	0//"	88
EI20S4S4-C13	EI20S4S4-C19	QB QUALITY FOR BUILDINGS	20		spherical	3/4"	spherical	3/4"	112
EI26S5S5-C13	EI26S5S5-C19	QB QUALITY FOR BUILDINGS	26		tapered	1"	tapered	1"	140
El33S6S6-C13	El33S6S6-C19	-	33			1"1/4		1"1/4	172

^{**} Gasket integrated into fittings for DN15 hoses with 3/4" thread





Air conditioning Air conditioning units



▶ Composition:

- Butvl tube
- AISI 304 stainless steel braid with double blue edging
- Brass fittings
 - (except nickel-plated brass elbow DN20 and 26)
- Stainless steel crimping bushings
- Thermal insulation Euroclass B S3D0 thickness 13 or 19 mm
- Optional cups

• Flat gasket on flat seat (optional)

Standard lengths:

300, 500, 700, 1000 mm

Application:

Hot and chilled water supply for "fan coil heat pump - cassette" type terminal air conditioning units

Technical data -15°C

Minimum temperature



Maximum temperature





Max operating pressure 16 Bar (DN15) 10 Bar (DN20 and 26)



Glycol water flow rate up to 40% (for larger capacities, contact us)



Diameters excluding thermal insulation 15 x 22 mm (DN15) 20 x 28 mm (DN20)

26 x 35 mm (DN26)



Oxygen barrier according to DIN 4726 preventing the formation of sludge, micro-organisms and algae

CUSTOM OFFER

- Specific length: 150 mm to over 10,000 mm MOQ depending on the desired length
- Customisable fittings: diameter, material, etc.
- Customisable packaging: contact us

▶ **Assembled hoses /** References & Configurations

Reference 13 mm thermal insulation	Reference 19 mm thermal insulation	DN (mm)	Hose		Fitting 1 Thread		2 d	Bending radius (mm)
BI15P2M2-C13	BI15P2M2-C19	1.5			1/2"		1/2"	00
BI15P4M4-C13	BI15P4M4-C19	15			3/4"	Male	3/4"	88
BI20P4M4-C13	BI20P4M4-C19	20		Female	3/4"		3/4"	112
BI25P5M5-C13	BI25P5M5-C19	26			1"		1"	140
BI15P2P2-C13	BI15P2P2-C19	1.5			1/2"		1/2"	00
BI15P4P4-C13	BI15P4P4-C19	15			3/4"		3/4"	88
BI20P4P4-C13	BI20P4P4-C19	20		Female	3/4"	Female	3/4"	112
BI25P5P5-C13	BI25P5P5-C19	26			1"		1"	140
BI15P2C2-C13	BI15P2C2-C19	4.5			1/2"		1/2"	00
BI15P4C4-C13	BI15P4C4-C19	15			3/4"	-	3/4"	88
BI20P4C4-C13	BI20P4C4-C19	20*		Female	3/4"	Angled	3/4"	112
BI26P5C5-C13	BI26P5C5-C19	26*			1"		1"	140

^{*} Female nickel-plated brass angled fitting



IFT Groupe Omerin SAS Zone Industrielle – F 63600 Ambert Tel: +33 (0)4 73 82 32 33

ift@omerin.com



CLIMFLEX® EI

EPDM hose with stainless steel braid DN10, 12 and 15











- EPDM tube according to EN 681-1 type WB
- AISI 304 stainless steel braid
- Brass fittings
- Stainless steel crimping bushings

Sealing:

- Flat gasket on flat seat
- integrated DN10 and 12
- optional DN15

Safety:

Optional safety clips for quick coupling

Lengths:

Custom-made

► Application:

Hot and chilled water supply to chilled ceilings - Chilled beams - Velums.

If chilled water (temp. Below dew point): contact us for insulation requirements.

▶ Technical data

+90°C

Minimum temperature



-15°C Maximum temperature



Glycol water flow rate up to 40% (for larger capacities, contact us)



9.5 x 14 mm (DN10) 12 x 18 mm (DN12) 15 x 22 mm (DN15)

Safety clips (OPTIONAL) / References

Reference	For copper tube Diameter (mm)
CLIPS12	12
CLIPS15	15

CUSTOM OFFER

- ➤ Specific length: **150 mm to over 10,000 mm**MOQ depending on the desired length
- Customisable fittings: diameter, material, etc.
- Customisable packaging: contact us

► **Assembled hoses /** References & Configurations

Reference	DN (mm)	Hose		Fitting 1 Thread		ng 1 Fitting ead Thread					Bending radius
EI10I0I0	10			Ø 10 mm		Ø10mm	60				
EI12I1I1	10		0	Ø 12 mm	Quick	Ø12 mm	70				
EI12I2I2	12		Quick	Ø 15 mm	Quick	Ø15 mm	72				
EI15I2I2	15			Ø 15 mm		Ø15 mm	88				
EI10P1I0	10			3/8"		Ø10 mm	60				
EI10P2I0	10			1/2"		Ø10 mm	60				
EI12P2I1	10		Female	1/2"	Quick	Ø10	70				
EI12P2I2	12			1/2		Ø12 mm	72				
EI15P2I2	15			1/2"		Ø15 mm	88				
EI10P2C0	10					Ø10 mm	60				
EI10P2C1	10					Ø12 mm					
EI12P2C1	10		Female	1/2"	Quick Angled	Ø10	70				
EI12P2C2	12				Angled	Ø12 mm	72				
EI15P2C2	15					Ø15 mm	88				



/ IFT Groupe Omerin SAS Zone Industrielle – F 63600 Ambert Tel: +33 (0)4 73 82 32 33 ift@omerin.com

Lines Refrigerants



▶ Composition:

- Special polyamide tube, compliant with EN1736, reinforced with high-density polyester braiding and covered with an abrasion-resistant polyurethane external sheath
- Steel high-pressure screw-on fittings "FLARE SAE"
- High-pressure treated steel crimping bushings

▶ Sealing:

- Metal / metal
- Standard lengths:

Custom-made

Application:

Refrigerant lines for air conditioning (Split system) - refrigeration (compressors, etc.) CFC - HFC - HFC

► Technical data



Operating temperature -40°C to +100°C



See table below



Glycol water flow rate up to 40% (for larger capacities, contact us)



Refrigerant gas-tight (R22, R134A, R404, R407, R410, R507) and oil-resistant

O CUSTOM OFFER

- ➤ Specific length: **150 mm to over 10,000 mm**MOQ depending on the desired length
- Customisable fittings: diameter, material, etc.
- Customisable packaging: contact us

► Assembled hoses / References & Configurations

Reference	DN (mm)	Hose	Diameter int. x ext.	Min burst pressure at 23°C (bar)	Min burst pressure (bar)	Fitting 1 Thread																						Fitting 2 Thread		Bending radius
FLEXPZT3FF	3		3.5 x 8.5	920	230		1/8"		1/8"	12																				
FLEXPZT5FF	5		4.8 x 10.0	840	210		3 and 16		3 and 16	30																				
FLEXPZT6FF	6		6.4 x 11.8	800	200		1/4"		1/4"	35																				
FLEXPZT8FF	8		8.0 x 14.3	760	190		5 and 16		5 and 16	45																				
FLEXPZT10FF	10		9.7 x 16.0	700	175	Female	3/8"	Female	3/8"	55																				
FLEXPZT12FF	12		13.0 x 20.3	560	140	_	1/2"		1/2"	75																				
FLEXPZT16FF	16		16.0 x 23.5	420	105		5/8"		5/8"	120																				
FLEXPZT19FF	19		19.2 x 26.5	360	90		3/4"		3/4"	145																				
FLEXPZT25FF	25		25.6 x 33.6	280	70		1"		1"	200																				
FLEXPZT3FC	3		3.5 x 8.5	920	230		1/8"		1/8"	12																				
FLEXPZT5FC	5		4.8 x 10.0	840	210		3 and 16		3 and 16	30																				
FLEXPZT6FC	6		6.4 x 11.8	800	200		1/4"		1/4"	35																				
FLEXPZT8FC	8		8.0 x 14.3	760	190		5 and 16		5 and 16	45																				
FLEXPZT10FC	10		9.7 x 16.0	700	175	Female	3/8"	Angled	3/8"	55																				
FLEXPZT12FC	12		13.0 x 20.3	560	140		1/2"		1/2"	75																				
FLEXPZT16FC	16		16.0 x 23.5	420	105		5/8"		5/8"	120																				
FLEXPZT19FC	19		19.2 x 26.5	360	90		3/4"		3/4"	145																				
FLEXPZT25FC	25		25.6 x 33.6	280	70		1"		1"	200																				



IFT Groupe Omerin SAS
Zone Industrielle – F 63600 Ambert
Tel: +33 (0)4 73 82 32 33



➤ Steam or water supply	Pages	Data sheets
 Corrugated stainless steel hose DN13 to 25 SUNNYFLEX® IPO 	40	FT401
• Stainless steel corrugated hose with insulating sheath DN13 to 25 SUNNYFLEX® IPOCALO	41	FT402
➤ Two-hoses connection for solar panel / DHW cylinder / heat exchanger • 2-hoses corrugated stainless steel hose with insulating sheath DN13 to 25 SUNNYFLEX® BIPO	0 42	FT403
➤ Hose installation guide SUNNYFLEX®	43	FT411

Solar

Steam or water supply

➤ Composition:

- AISI 316 L stainless steel corrugated tube
- Brass fittings and stainless steel segments

Seal (optional):

• Flat gasket on flat seat

➤ Mounting tools (optional):

- Striking tool: Ref. FRAP245
- Matrices: Ref. MAT24 (DN13 and 16), MAT56 (DN20 and 25)

Connection kit (optional):

Kit comprising 10 nuts, 10 segments and 10 gaskets

▶ Lengths:

Custom-made

► Application:

Steam or hot or cold water supply

▶ Technical data



Maximum temperature +150°C (peaks to +200°C)



Max operating pressure 20 Bar (DN13) 16 Bar (DN16) 10 Bar (DN20 and 25)



- Excellent resistance to UV radiation and bad weather
- Excellent corrosion resistance

• Assembled hoses / References & Configurations

Reference	DN (mm)	Hose	Fitting 1 Thread		Fitting 2 Thread		Bending radius (mm)	
IP0F2F2	13			1/2"		1/2"	20	
IP0F4F4	16		Female	3/4"	Female	3/4"	25	
IPOF5F5	20			1"		1"	30	
IPOF6F6	25			1"1/4		1"1/4	35	
IP0F2M2	13	CCCCCCCCCCCCCCCCCCCCCCCCCCCCCCCCCCCCCC	Female	1/2"		1/2"	20	
IP0F4M4	16			3/4"	Male	3/4"	25	

➤ Hoses to assemble (self-assembly)

DN (mm)	Hose	Length	Connection kit (optional)	Tools (optional)
13			20	FRAP245 + MAT24
16		Roll	25	FRAP245 + MAT24
20		100 m	30	FRAP245 + MAT56
25	5		35	FRAP245 + MAT56
	(mm) 13 16 20	13 16 20	(mm) Hose Length 13 16 20 Roll 100 m	(mm) Hose Length (optional) 13 20 16 Roll 25 20 100 m 30



➤ SUNNYFLEX® hoses must be assembled by scrupulously respecting the assembly rules and steps listed on the technical data sheet FT304 SUNNYFLEX® ASSEMBLY



/ IFT Groupe Omerin SAS Zone Industrielle – F 63600 Ambert Tel: +33 (0)4 73 82 32 33 ift@omerin.com

www.flexibles.com

SUNNYFLEX® IPOCALO

Stainless steel corrugated hose with insulating sheath DN13 to 25



▶ Composition:

- AISI 316 L stainless steel corrugated tube
- Brass fittings and stainless steel segments
- Thermal insulation Euroclass B S3D0 thickness 13 or 19 mm
- Optional cups

Seal (optional):

• Flat gasket on flat seat

Lengths:

Custom-made

Application:

Steam or hot or cold water supply

▶ Technical data



Maximum temperature +150°C (peaks to +200°C)

Max operating pressure



20 Bar (DN13) 16 Bar (DN16) 10 Bar (DN20 and 25)

CUSTOM OFFER

- Specific length: 150 mm to over 10,000 mm MOQ depending on the desired length
- Customisable fittings: diameter, material, etc.
- ➤ Customisable packaging: contact us
- ▶ Thermal insulation thickness: 9mm, 13mm or 19mm

➤ Assembled hoses / References & Configurations

Reference	DN (mm)	Hose		Fitting 1 Thread		2 d	Bending radius (mm)	
IPOCALOF2F2	13			1/2"		1/2"	20	
IPOCALOF4F4	16		Female	3/4"	Female	3/4"	25	
IPOCALOF5F5	20			1"		1"	30	
IPOCALOF6F6	25			1"1/4		1"1/4	35	
IPOCALOF2M2	13	100	Female	1/2"	Male	1/2"	20	
IPOCALOF4M4	16		remale	3/4"		3/4"	25	



SUNNYFLEX® **BIPO**2-tube corrugated stainless steel hose with insulating sheath DN13 to 25

Solar

Twin-tube connection for solar panel DHW tank - exchanger



► Composition:

- Two AISI 316 L stainless steel corrugated tubes
- Thermal insulation Euroclass B S3D0 thickness 13 or 19 mm
- 4 brass fittings, 4 stainless steel segments and 4 male-male union fittings

Sealing:

• 4 HT (high temperature) fibre gaskets

➤ Mounting tools (optional):

- Striking tool: Ref. FRAP245
- Matrices: Ref. MAT24 (DN13 and 16), MAT56 (DN20 and 25)

Connection kit (optional):

Kit comprising 10 nuts, 10 segments and 10 gaskets

▶ Lengths:

10 m / 15 m / 20 m / 25 m (DN13) 10 m / 15 m / 20 m / 25 m / 50 m (DN16, DN20, DN25)

Application:

Twin-tube connection (flow - return) for solar panel - DHW cylinder - exchanger

► Technical data



Maximum temperature +150°C (peaks to +200°C)



Max operating pressure 10 Bar (DN13 to 25)



Good abrasion resistance



- Excellent resistance to UV radiation and weather
- Excellent corrosion resistance

➤ Assembled hoses / References & Configurations

Reference	DN (mm)	Length	Fitting 1 / Thread		Fitting 1 / Thread		Tools (optional)	
BIP013	13	20		1/2"		1/2"	EDADO/E MATO/	
BIP016	16	25	Female	3/4"	Female	3/4"	FRAP245 + MAT24	
BIPO20	20	30		1"		1"	EDADO/E MATE/	
BIPO25	25	35		1"1/4		1"1/4	FRAP245 + MAT56	

► The SUNNYFLEX® BIPO hose is delivered assembled in a cardboard box with a bag containing:

- 4 brass fittings
- 4 stainless steel segments
- and 4 male-male brass union fittings





IFT Groupe Omerin SAS Zone Industrielle – F 63600 Ambert Tel: +33 (0)4 73 82 32 33 ift@omerin.com

List of products concerned by the assembly sheet

- SUNNYFLEX® IPO Stainless steel corrugated hoses
- SUNNYFLEX® BIPO EPDM insulated hoses with stainless steel braid

▶ Tools

- 1 FRAP245 striking tool
- 2 MAT24 and MAT56 matrices
- 3 Fitting sets (nuts + segments + gaskets)
- 4 Brass male-male unions



DN (mm)	Tools to use
13	FRAP245 + MAT24
16	FRAP245 + MAT24
20	FRAP245 + MAT56
25	FRAP245 + MAT56

➤ SUNNYFLEX® Kits supplied with hoses to assemble

Kit components

DN (mm)	Fittings	Stainless steel segments	HT fibre gaskets (high temperature)
13	Female 1/2"	SEG1/2"	JFHT2
16	Female 3/4"	SEG3/4"	JFHT4
20	Female 1"	SEG1"	JFHT5
25	Female 1"1/4	SEG1/4	JFHT6

Reference of Kits	Number of components	Available diameters
SUNNYFLEX® IPOCALO BAG KIT	2 each	
SUNNYFLEX® BIPOCALO BAG KIT	4 each	DN13 / 16 / 20 / 25
SUNNYFLEX® IPO BAG KIT	10 of each	

➤ Steps for assembling your SUNNYFLEX® hose



Step 1 Cut a length of corrugated stainless steel with a tube



Step 2 Place the matrix behind the first 2 waves



Step 3 Insert the matrix and corrugated stainless steel into the striking tool. Strike with the striking tool to obtain a flared nipple



Step 4 Place the segment behind the flared nipple



Step 5 Tighten the segment and position the two fittings in order to be able to prepare the other end of the hose



IFT Groupe Omerin SAS Zone Industrielle – F 63600 Ambert Tel: +33 (0)4 73 82 32 33 ift@omerin.com





➤ Specific hoses for industrial use	Pages	Data sheets
• Specific hose with corrugated stainless steel tube and stainless steel braid QUAL'IFT® IPI	46	FT501
Silicone hose with stainless steel braid QUAL'IFT® SI	47	FT502
Nitrile NBR hose with stainless steel braid QUAL'IFT® NI	48	FT503
PTFE hose with stainless steel braid QUAL'IFT® TFI	49	FT504



QUALIFT® IPI
Specific hose with corrugated stainless steel tube and stainless steel braid



▶ Composition:

- 316 L corrugated stainless steel tube
- AISI 304 stainless steel braid

Custom-made

▶ Diameters:

DN08 to 300

► Application:

- All industries
- Transport of all fluids, water, steam, chemicals, hot oils, petrochemicals, cryogenics, etc.

▶ Technical data



Operating temperature -200°C to +600°C



Max operating pressure see table below



KEY BENEFITS

- ► Very good pressure resistance

► **Assembled hoses /** Hose & Connection references

Reference of the hose	DN (Inches)	Diameter int. x ext. (mm)	Min static bending radius (mm)	Min static bending radius (mm)	Min burst (Bar)
IPI 06	1/4''	6.2 x 10.8	25	85	120
IPI 08	5 and 16	8.2 x 13.3	32	125	100
IPI 10	3/8''	10.3 x 15.5	38	140	90
IPI 13	1/2''	12.2 x 17.9	45	140	80
IPI 16	5/8''	16,2 x 23	38	160	70
IPI 20	3/4''	20.3 x 28.5	60	155	64
IPI 25	1''	25.6 x 35.5	70	165	50
IPI 32	1''1/4	32.6 x 44.5	85	225	40
IPI 40	1''1/2	40.5 x 52.5	100	255	35
IPI 50	2''	50,8 x 67	120	280	30
IPI 65	2''1/2	65,6 x 83	180	410	24
IPI 80	3	80,3 x 97	200	450	18
IPI 100	4''	100.8 x 119	290	560	16
IPI 125	5′′	125.4 x 152.5	325	710	14
IPI 150	6''	150.8 x 177.5	380	815	10
IPI 200	8''	197 x 228	500	1015	8
IPI 250	10''	250.4 x 281.5	620	1270	7.5
IPI 300	12''	300.2 x 339.5	725	1525	6



IFT Groupe Omerin SAS Zone Industrielle – F 63600 Ambert Tel: +33 (0)4 73 82 32 33

ift@omerin.com







▶ Composition:

- Silicone tube (food grade) translucent or coloured
- AISI 304 stainless steel braid

▶ Lengths:

Custom-made

▶ Diameters:

DN06 to 26

► Application:

- Food-grade: all foods and beverages, vegetable and animal oils
- Industry: certain aggressive products such as citric or tartaric acid, alcohols, etc.
- Compressor outputs (industrial quality)
- High temperatures

▶ Technical data



Operating temperature -80°C to +200°C



Max operating pressure 16 Bar (DN08 to 15) 10 Bar (DN20) 6 Bar (DN26)



KEY BENEFITS

- Excellent corrosion resistance and ageing resistance
- ► High flexibility
- ➤ Resistant to high temperatures
- ► Absorbs expansion and water hamme
- Accidental abrasion resistance
- Good resistance to aggressive fluids, alcohols and acids

- ➤ Does not transmit hose noise
- ➤ Good UV resistance
- * Tube material FDA 21 CFR 177.2600 approved, European Regulation 1935/2004, European Pharmacopoeia section 3.1.9

➤ **Assembled hoses /** Hose & Connection references

Reference of the hose	DN (mm)	Diameter int. x ext. (mm)	Min bending radius (mm)
SI 08	08	8 x 12.8	55
SI 10	10	10 x 14.8	70
SI 12	12	12 x 17.8	85
SI 15	15	15 x 21.8	120
SI 20	20	20 x 28	200
SI 25	26	25 x 33	300

Specific applications

▶ Composition:

- Nitrile NBR tube
- AISI 304 stainless steel braid with distinctive blue or yellow edging (other colours on request)

▶ Lengths:

Custom-made

▶ Diameters:

DN06 to 33

► Application:

• Industry: fuel oil, diesel, oils, greases, compressed air, regulation, natural gas, LPG, etc.

► Technical data



Operating temperature
-10°C to +90°C (peaks at 100°C)



Max operating pressure 16 Bar (DN06 to 15) 10 Bar (DN20) 6 Bar (DN26 and 33)



KEY BENEFITS

- Excellent corrosion and ageing resistance
- Accidental abrasion and alternating stresses resistance
- Hoses tested according to ISO 6806 type 1

> Assembled hoses / Hose & Connection references

Reference of the hose	DN (mm)	Diameter int. x ext. (mm)	Min bending radius (mm)
NI 06	06	5.5 x 10	40
NI 08	08	7.5 x 12	48
NI 10	10	9.5 x 14	60
NI 12	12	12 x 18	72
NI 15	15	15 x 22	88
NI 20	20	20 x 28	112



Specific applications

➤ Composition:

- PTFE tube
- AISI 304 stainless steel braid

Lengths

Custom-made

▶ Diameters:

DN06 to 26

► Application:

- Industry: steam circuits (high temperature and high pressure)
- Chemicals / Petrochemicals: all chemicals, virtually universal use
- Food-grade: all foods and beverages, vegetable and animal oils

► Technical data



Operating temperature -70°C to +260°C



Max operating pressure

From 60 to 175 Bar depending on diameter
(more information in the table below)



KEY BENEFITS

- ► Very good pressure resistance
- ► Excellent heat and ageing resistance
- ➤ Excellent chemical resistance
- ➤ Internal tube is easy to clean and combines non-stick properties with a low friction coefficient to ensure good flow of fluids conveyed
- Chlorine shock treatment possible

 (in accordance with the technical guide "L'eau dans les

 átablissements de capté". French Ministry of Health")


➤ Assembled hoses / Hose & Connection references

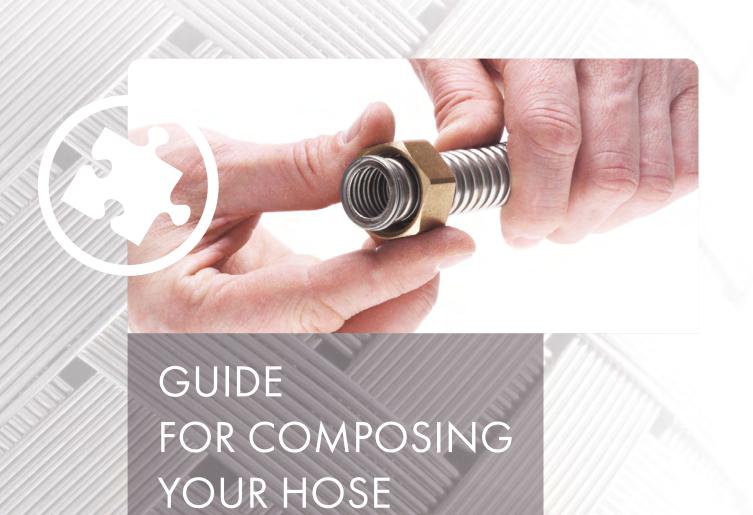
Reference of the hose	DN (mm)	Diameter int. x ext. (mm)	Max operating pressure (Bar)	Min bending radius (mm)
TFI 06	06	6.4 x 12	175	75
TFI 08	08	8 x 11	160	100
TFI 10	10	10 x 12.2	140	115
TFI 13	12	13 x 16	120	130
TFI 16	15	16 x 19	100	150
TFI 20	20	19 x 23	80	210
TFI 26	26	25 x 29	60	300




/ IFT Groupe Omerin SAS Zone Industrielle – F 63600 Ambert Tel: +33 **(0)4 73 82 32 33** ift@omerin.com

DESIGN AND ASSEMBLE YOUR OWN HOSE








GUIDE FOR COMPOSING YOUR HOSE



Overview of hose components





➤ QUAL'IFT® hoses must be assembled in strict compliance with the rules and assembly steps listed in the "Recommendations for use" paragraph (see page 100)

- 1 > One hose
- 2 > Two bushings, one for each end of the hose
- **3** ► Connection = Left and Right connections (+) accessory(ies) such as thermal insulation

1 Choose your hose

According to

- ▶ Your application and use (sanitary, heating, air conditioning or industrial)
- ▶ The environment in which the hose will be used (temperature, mechanical stress, chemical resistance, etc.)

Different materials used

- ▶ EPDM
- ► Butyl
- PEX
- ➤ Nitrile
- ▶ Silicone



For further information

- Full specifications for our QUAL'IFT® hoses can be found in the technical data sheets FT601 to FT624
- Chemical resistance table (technical form at the end of the catalogue)

Choose your bushings

According to

▶ The diameter of your hose

2 types of bushings to use

- ➤ Stainless steel bushings for DN06 to 33 hoses
- ▶ Aluminium bushings for DN40 and 50 hoses



For further information

 Full crimping bushing specifications on our technical data sheet FT701



/ IFT Groupe Omerin SAS Zone Industrielle – F 63600 Ambert Tel: +33 (0)4 73 82 32 33 ift@omerin.com

www.flexibles.com



According to

- > your application and use (sanitary, heating, air conditioning or industrial)
- ▶ the environment in which the hose will be used (configuration of the space, etc.)

Different fitting types possible

- ► Male (cylindrical, tapered, taps)
- ▶ Female (with flat, spherical-tapered or angled seat)
- ▶ Dual-taper
- ▶ Quick
- ▶ Union



For further information

➤ Full specifications of our fittings on data sheets FT801 to FT852



Available accessories

Thermal insulation

- ➤ Available in 4 thicknesses 9, 13, 19 and 25 mm (for your air conditioning and chilled ceiling applications)
- ➤ Thermal protection sheath (for environments subject to high temperatures)



For further information

➤ Full specifications of our accessories on technical data sheets

FT911 and FT913



Recommended tools

Hose cutting

Portable manual hose cutter

- ▶ For cutting hoses up to DN26
- ▶ Maximum passage diameter: 50 mm
- ▶ Easily transportable, ideal for on-site work

Fitting crimping

Manual site crimper

➤ Crimping of **QUAL'IFT®** DN08 to DN20 hoses

Portable electric crimper

▶ Hose crimping **QUAL'IFT®** DN08 to DN33



For further information

> Full specifications of our tools on technical data sheets


FT901 and FT904



/ IFT Groupe Omerin SAS Zone Industrielle – F 63600 Ambert Tel: +33 **(0)4 73 82 32 33**

ift@omerin.com





➤ Hoses with stainless steel braid	Pages	Data sheets
• EPDM hose with stainless steel braid DN08 to 50 QUAL'IFT® EI	56	FT601
 Butyl hose with stainless steel braid DN08 to 26 QUAL'IFT® BI 	57	FT602
 PEX hose with stainless steel braid DN08 to 12 QUAL'IFT® PEXI 	58	FT603
 Nitrile hose with stainless steel braid DN06 to 33 QUAL'IFT® NI 	59	FT604
 Silicone hose with stainless steel braid DN08 to 25 QUAL'IFT® SI 	60	FT605
► Hoses with stainless steel braid and coating		
• EPDM stainless steel braided hose with PVC coating DN10 and 12 QUAL'IFT® EIC	61	FT611
 Nitrile hose with galvanised steel braid and PVC coating DN10 to 15 TUBOL® NGP 	62	FT612
► Hoses with textile braid		
 EPDM hose with polyester braid DN08 to 50 QUAL'IFT® ET 	63	FT621
 EPDM hose with polyester / glass fibre braid DN10 to 20 QUAL'IFT® ETV 	64	FT622
 Butyl hose with polyester braid DN08 to 26 QUAL'IFT® BT 	65	FT623
• EPDM hose with polyethylene monofilament braid DN08 QUAL'IFT® EP	66	FT624





▶ Composition:

- EPDM tube according to EN 681-1 type WB
- AISI 304 stainless steel braid
- ▶ Lengths:

See table below

Roll packaging

(other types of packaging on request)

- - Water flow for sanitary, heating and air-conditioning applications (max glycol content : 40%)
 - Aqueous solutions

▶ Technical data



Operating temperature -15°C to +90°C peaks at +110°C



Max operating pressure 16 Bar (DN08 to 15) 10 Bar (DN20 and 26) 6 Bar (DN33 to 50)



See table below



KEY BENEFITS

- ➤ Does not transmit hose noise



▶ **QUAL'IFT**® hoses must be assembled by scrupulously following the recommended rules and stages in paragraph "Recommendations for use"



Contact us for all your specific requirements

▶ Hoses for your low-pressure applications / References

Reference	DN (mm)	Diameter int. x ext.	Burst pressure (Bar)	MOQ (m)	Bending radius (mm)
EI 08	08	8.5 x 12	440	0.5	48
El 10	10	9.5 x 14	110	25	60
El 12	12	12 x 18	90	25	72
EI 15	15	15 x 22	80	25	88
El 20	20	20 x 28	60	20	112
El 26	26	26 x 35	45	30	140
EI 33	33	33 x 43	40	20	172
EI 40	40	40 x 50	30 Contact us	Contact	392
EI 50	50	50 x 63		Contact us	488



IFT Groupe Omerin SAS Zone Industrielle – F 63600 Ambert Tel: +33 (0)4 73 82 32 33 ift@omerin.com



▶ Composition:

- Combined EPDM Butyl tube
- AISI 304 stainless steel braid with double blue edging

▶ Lengths:

See table below

Roll packaging

(other types of packaging on request)

► Application:

 Water passage for heating and air conditioning requiring an oxygen barrier

▶ Technical data



Operating temperature
-15°C to +90°C peaks at +110°C



Max operating pressure 16 Bar (DN08 to 15) 10 Bar (DN20 and 26)



See table below



Oxygen barrier according to DIN 4726 preventing the formation of sludge, micro-organisms and algae



KEY BENEFITS

- Excellent corrosion and ageing resistance
- ➤ Oxygen impermeability (according to DIN 4726)
- ► Absorbs expansion and water hammer

- Accidental abrasion resistance
- Good UV resistance
- ➤ Does not transmit hose noise



➤ QUAL'IFT® hoses must be assembled by scrupulously following the recommended rules and stages in paragraph "Recommendations for use"



► Contact us for all your specific requirements

▶ Hoses for your low-pressure applications / References

Reference	DN (mm)	Diameter int. x ext.	Burst pressure (Bar)	MOQ (m)	Bending radius (mm)
BI 08	08	8.5 x 12	8.5 x 12 9.5 x 14		48
BI 10	10	9.5 x 14			60
BI 12	12	12 x 18	90	Cantastas	72
BI 15	15	15 x 22	80	Contact us	88
BI 20	20	20 x 28	60		112
BI 26	26	26 x 35	45		140



/ IFT Groupe Omerin SAS Zone Industrielle – F 63600 Ambert Tel: +33 **(0)4 73 82 32 33**

QUALIFT® **PEXI**PEX hose with stainless steel braid DN08 to 12





▶ Composition:

 PEX tube (translucent cross-linked polyethylene)

• AISI 304 stainless steel braid

▶ Lengths:

See table below

Roll packaging

(other types of packaging on request)

► Application:

• Sanitary water passage

► Technical data



Operating temperature -15°C to +90°C peaks at +110°C



Max operating pressure 10 Bar



See table below



Very good chemical resistance



KEY BENEFITS

- Excellent corrosion and ageing resistance
- ► Resists household and chemical waters, acids over a wide range of concentrations and temperatures

- ► Good UV resistance
- ➤ Does not transmit hose noise



▶ **QUAL'IFT**® hoses must be assembled by scrupulously following the recommended rules and stages in paragraph "Recommendations for use"



Contact us for all your specific requirements

▶ Hoses for your low-pressure applications / References & Compositions

Reference	DN (mm)	Diameter int. x ext.	Burst pressure (Bar)	MOQ (m)	Bending radius (mm)
PEXI 08	08	8 x 12.3	440		35
PEXI 10	10	9.9 x 14	110	Contact us	50
PEXI 12	12	12.7 x 17	90		65





▶ Composition:

- Nitrile NBR tube
- AISI 304 stainless steel braid with blue or yellow edging (other edging colours on request MOQ on request)

▶ Lengths:

See table below

Roll packaging

(other types of packaging on request)

► Application:

• Transport of fuel oil, diesel, oils and greases, compressed air, natural gas, LPG, etc.

▶ Technical data



Operating temperature
-15°C to +90°C peaks at +110°C



Max operating pressure 16 Bar (DN06 to 15) 10 Bar (DN20) 6 Bar (DN26 and 33)



See table below



Excellent resistance to hydrocarbons



KEY BENEFITS

- Excellent corrosion and ageing resistance
- ► Excellent resistance to hydrocarbons
- Absorbs expansion and water hammer

- Accidental abrasion and alternation stress resistance
- Good UV resistance
- Does not transmit hose noise



➤ QUAL'IFT® hoses must be assembled by scrupulously following the recommended rules and stages in paragraph "Recommendations for use"



Contact us for all your specific requirements

▶ Hoses for your low-pressure applications / References & Compositions

Reference	DN (mm)	Diameter int. x ext. (mm)	Burst pressure (Bar)	MOQ (m)	Bending radius (mm)	
NI 06	06	5.5 x 10			40	
NI 08	08	7.5 x 12	110 25	110 25 44		48
NI 10	10	9.5 x 14			60	
NI 12	12	12 x 18	90	25	72	
NI 15	15	15 x 22	80	25	88	
NI 20	20	20 x 28	60	25	112	
NI 26	26	26 x 35	45	25	140	
NI 33	33	33 x 43	40	Contact us	172	



/ IFT Groupe Omerin SAS Zone Industrielle – F 63600 Ambert Tel: +33 **(0)4 73 82 32 33**







▶ Composition:

- Silicone tube (food grade) translucent
- AISI 304 stainless steel braid

▶ Lengths:

See table below

Roll packaging

(other types of packaging on request)

► Application:

• Transport of food liquids, alcohols, acids, steam

▶ Technical data



Operating temperature
-60°C to +180°C peaks at +200°C



Max operating pressure 16 Bar (DN08 to 15) 10 Bar (DN20) 6 Bar (DN26 and 33)



See table below



Great flexibility

- Excellent corrosion and ageing resistance
- ► High flexibility
- ► Resistant to high temperatures
- Absorbs expansion and water hammer
- ► Excellent abrasion resistance
- ► Good resistance to aggressive fluids, alcohols and acids
- ► Does not transmit hose noise
- Good UV resistance
- *Tube material FDA 21 CFR approved 177.2600, European Regulation 1935/2004, European Pharmacopoeia section 3.1.9



➤ QUAL'IFT® hoses must be assembled by scrupulously following the recommended rules and stages in paragraph "Recommendations for use"



▶ Contact us for all your specific requirements

▶ Hoses for your low-pressure applications / References & Compositions

Reference	DN (mm)	Diameter int. x ext.	Burst pressure (Bar)	MOQ (m)	Bending radius (mm)
SI 08	08	8 x 12.8	440		48
SI 10	10	10 x 14.8	110		60
SI 12	12	12 x 17.8	90	9.5	72
SI 15	15	15 x 21.8	80	25	88
SI 20	20	20 x 28	60		112
SI 26	25	25 x 33	45		140



/ IFT Groupe Omerin SAS Zone Industrielle – F 63600 Ambert Tel: +33 (0)4 73 82 32 33

QUALIFT® **EIC**EPDM hose with stainless steel braid and PVC coating DN10 to 12





▶ Composition:

- EPDM tube according to EN 681-1 type WB
- AISI 304 stainless steel braid
- Crystal PVC coating
- ▶ Lengths:

See table below

Roll packaging

(other types of packaging on request)

▶ Application:

 Pressurised water transport for cleaning in the public sector, hospitals and the food industry

► Technical data



Operating temperature -15°C to +60°C



Max operating pressure 16 Bar



See table below



KEY BENEFITS

- Excellent corrosion and ageing resistance
- ➤ Easy maintenance
- ➤ Excellent abrasion resistance

- Absorbs expansion and water hammer
- Good UV resistance
- ► Does not transmit hose noise



▶ QUAL'IFT® hoses must be assembled by scrupulously following the recommended rules and stages in paragraph "Recommendations for use"



➤ Contact us for all your specific requirements

▶ Hoses for your low-pressure applications / References & Compositions

Reference	DN (mm)	Diameter int. x ext.	Burst pressure (Bar)	MOQ (m)	Bending radius (mm)
EIC 10	10	9.5 x 16	110	٥٢	60
EIC 12	12	12 x 20	90	25	72



TUBOL® NGP Nitrile hose with galvanised steel braid and PVC coating DN10 to 15





▶ Composition:

- Nitrile tube
- Galvanized steel braid
- Crystal PVC coating

▶ Lengths:

See table below

Roll packaging

(other types of packaging on request)

▶ Application:

• Transport of air or lubricants under Pressure

► Technical data



Operating temperature -20°C to +70°C



See table below



See table below



KEY BENEFITS

- ► High flexibility
- ► Good resistance to oils and gases
- Absorbs expansion and water hammer
- ► Accidental abrasion resistance
- ➤ Good UV resistance
- ➤ Does not transmit hose noise



QUAL'IFT® hoses must be assembled by scrupulously following the recommended rules and stages in paragraph "Recommendations for use'



Contact us for all your specific requirements

▶ Hoses for your low-pressure applications / References & Compositions

Reference	DN (mm)	Diameter int. x ext.	Max operating pressure (Bar)	Burst pressure (Bar)	MOQ (m)	Bending radius (mm)
NGP 10	10	10 x 14.8	35	106	50	60
NGP 12	12	12 x 17.8	27	81	50	72
NGP 15	15	15 x 21.8	26	78	25	88



QUAL'IFT® **ET**EPDM hose with polyester braid DN08 to 50





▶ Composition:

• EPDM tube according to EN 681-1 type WB

• Stiff polyester braid

➤ Lengths:

See table below

Roll packaging

(other types of packaging on request)

► Application:

- Water passage for sanitary, heating and air conditioning (max glycol content : 40%)
- Aqueous solutions

► Technical data



Operating temperature
-15°C to +90°C peaks at +110°C



Max operating pressure 16 Bar (DN08 to 15) 10 Bar (DN20 and 26) 6 Bar (DN33 to 50)



See table below



KEY BENEFITS

- Excellent corrosion and ageing resistance
- Absorbs expansion and water hammer
- ► Accidental abrasion resistance
- ► Does not transmit hose noise



➤ QUAL'IFT® hoses must be assembled by scrupulously following the recommended rules and stages in paragraph "Recommendations for use"



Contact us for all your specific requirements

▶ Hoses for your low-pressure applications / References & Compositions

Reference	DN (mm)	Diameter int. x ext.	Burst pressure (Bar)	MOQ (m)	Bending radius (mm)
ET 08	08	8.5 x 12	440	05	48
ET 10	10	9.5 x 14	110	25	60
ET 12	12	12 x 18	90	25	72
ET 15	15	15 x 22	80	25	88
ET 20	20	20 x 28	60	20	112
ET 26	26	26 x 35	45	30	140
ET 33	33	33 x 43	40	20	172
ET 40	40	40 x 50		Contact us	392
ET 50	50	50 x 63	30	SSGet dS	488



/ IFT Groupe Omerin SAS Zone Industrielle – F 63600 Ambert Tel: +33 **(0)4 73 82 32 33**

ift@omerin.com

QUALIFT® **ETV**EPDM hose with polyester / glass fibre braid DN10 to 20





▶ Composition:

- EPDM tube according to EN 681-1 type WB
- Polyester / fibreglass braid

▶ Lengths:

See table below

Roll packaging

(other types of packaging on request)

Application:

- Water passage for sanitary, heating and air conditioning (max glycol content : 40%)
- Aqueous solutions

▶ Technical data



Operating temperature

-15°C to +90°C peaks at +110°C



Max operating pressure 16 Bar (DN10) 10 Bar (DN15)



See table below

6 Bar (DN20)



KEY BENEFITS

- ➤ Excellent corrosion and ageing resistance
- ➤ Withstands accidental heating
- Absorbs expansion and water hammer
- ► Accidental abrasion resistance
- ► Good UV resistance



▶ QUAL'IFT® hoses must be assembled by scrupulously following the recommended rules and stages in paragraph "Recommendations for use"



Contact us for all your specific requirements

▶ Hoses for your low-pressure applications / References & Compositions

Reference	DN (mm)	Diameter int. x ext.	Burst pressure (Bar)	MOQ (m)	Bending radius (mm)
ETV 10	10	9.5 x 14	110		60
ETV 15	15	15 x 22	80	Contact us	88
ETV 20	20	20 x 28	60		112

QUALIFT® **BT**Butyl hose with polyester braid DN08 to 26



▶ Composition:

- Combined EPDM / butyl tube
- Stiff polyester braid with double blue edging

Lengths:

See table below

Roll packaging

(other types of packaging on request)

► Application:

- Water passage for sanitary, heating and air conditioning (max glycol content : 40%)
- Aqueous solutions

▶ Technical data



Operating temperature
-15°C to +90°C peaks at +110°C



Max operating pressure 16 Bar (DN08 to 15) 10 Bar (DN20 and 26)



See table below



Oxygen barrier according to DIN 4726 preventing the formation of sludge, micro-organisms and algae



KEY BENEFITS

- Excellent corrosion and ageing resistance
- ➤ Oxygen impermeability (according to DIN 4726)
- Absorbs expansion and water hammer
- ► Accidental abrasion resistance
- ➤ Good UV resistance
- Does not transmit hose noise



➤ QUAL'IFT® hoses must be assembled by scrupulously following the recommended rules and stages in paragraph "Recommendations for use"



Contact us for all your specific requirements

▶ Hoses for your low-pressure applications / References & Compositions

Reference	DN (mm)	Diameter int. x ext. (mm)	Burst pressure (Bar)	MOQ (m)	Bending radius (mm)
BT 08	08	8.5 x 12	110		48
BT 10	10	9.5 x 14	110		60
BT 12	12	12 x 18	90	0	72
BT 15	15	15 x 22	80	Contact us	88
BT 20	20	20 x 28	60		112
BT 26	26	26 x 35	45		140



/ IFT Groupe Omerin SAS Zone Industrielle – F 63600 Ambert Tel: +33 **(0)4 73 82 32 33**

ift@omerin.com

QUAL'IFT® EP EPDM hose with polyethylene monofilament braid DN08





► Composition:

- EPDM tube according to EN 681-1 type WB
- Monofilament polyethylene braid
- Standard colours: black or white

▶ Lengths:

See table below

Roll packaging

(other types of packaging on request)

► Application:

• Water passage for sanitary, shower connection and hydrotherapy nozzles ▶ Technical data



Operating temperature -10°C to +80°C



Max operating pressure 10 Bar



See table below



KEY BENEFITS

- ➤ Withstands accidental heating

- Does not transmit hose noise



▶ QUAL'IFT® hoses must be assembled by scrupulously following the recommended rules and stages in paragraph "Recommendations for use'



▶ Contact us for all your specific requirements

▶ Hoses for your low-pressure applications / References & Compositions

Reference	(mm) (mm)		MOQ (m)	Bending radius (mm)
EP 08	08	8 x 12	Contact us	48





> Stainless steel or aluminium crimping bushings

• DI, DA bushing – Low-pressure crimp

Pages Data sheets

68 **FT701**



► Composition:

- 304 L stainless steel (DN06 to 33)
- Aluminium (DN40 and 50) (other materials on request)

▶ Application:

• All low-pressure applications



➤ IFT bushings must be assembled by scrupulously following the recommended rules and stages in paragraph "Recommendations for use"

▶ Bushings for your low-pressure applications / References & Compositions

DN (mm)	Reference	Compatibility			
0.4	DI06A	QUALI'FT® NI06			
06	DI06B				
08	DI08A	All QUALI'FT® standard hoses			
40	DI10C				
10	DI10N	QUALI'FT® EIC10			
4.0	DI12B	All QUAL'IFT® standard hoses			
12	DI12N	QUALI'FT® EIC12			
15	DI15N				
20	DI20B				
26	DI26N	AU QUALUET®			
33	DI33B	All QUAL'IFT® standard hoses			
40	DA40A				
50	DA50B				



FITTINGS

	Pages	Data sheets
► Female fittings		
P fitting - Female with flat seat	70	FT801
PSM Fitting - Female with spherical-tapered seat	71	FT802
 P-Shower fitting - Female knurled cylindrical nut 	72	FT803
► Male fittings		
M fitting - Fixed male cylindrical	73	FT811
MC fitting - Fixed male tapered	74	FT812
MR fitting - Metric male	75	FT813
▶ Dual-taper Fittings		
MB fitting - Dual-taper for copper tube	76	FT821
► Angled Fittings		
RCP fitting - Female 90° angled with flat seat	77	FT831
 RCPS fitting - Female 90° angled with spherical-tapered seat 	78	FT832
► Union fittings		
UMM fitting - Male-male union with flat seat	79	FT841
UMF fitting - Male-Female union with flat seat	80	FT842
 UMSM fitting - Male-male union with spherical-tapered seat 	81	• FT843
 UMSF fitting - Male-female union with spherical-tapered seat 	82	FT844
➤ Quick-Connect Fittings		
RR fitting - Quick-connect straight	83	FT85
RRC fitting - Quick-connect angled	84	FT852
▶ Gaskets	- 85	FT86

Female with flat seat





► Composition:

- Brass
- Gas thread according to ISO 228
- Other materials on request (nickel-plated brass, stainless steel, etc.)

▶ Packaging:

- In bags
- Other packaging types on request

Assembly:

P fittings can be used on our QUAL'IFT® hoses (according to the indications in the table below)

▶ Sealing:

Flat gasket on flat seat

▶ Application:

All low-pressure applications



➤ IFT fittings must be assembled by scrupulously following the recommended rules and stages in paragraph "Recommendations for use"



Contact us for all your specific requirements

> Fittings for your low-pressure applications / References & Compositions

Without integrated gasket							
Reference	For hose	Mat	Material		ead	Diam.	
Reference	DN (mm)	Hose connection	Nut	mm	thumb	mm	
P080LAENI				8 x 13	1/4"		
P081LAENI	08			12 x 17	3/8"	6.2	
P082LAENI				15 x 21	1/2"		
P101LAENI			Nickel-	12 x 17	3/8"		
P102LAENI	10	Brass	plated	15 x 21	1/2"	7	
P104LAENI			brass	20 x 27	3/4"		
P121LAENI				12 x 17	3/8"		
P122LAENI	12			15 x 21	1/2"	9.5	
P124LAENI				20 x 27	3/4"		
P152LAELA				15 x 21	1/2"		
P154LAELA	15			20 x 27	3/4"	12.5	
P155LAELA				26 x 34	1"		
P204LAELA	00	Brass	Brass	20 x 27	3/4"	1.77	
P205LAELA	20			26 x 34	1"	17	
P265LAELA	2/			26 x 34	1"	22	
P266LAELA	26			33 x 42	1" 1/4	22	
P336LAELA	22	Brass		33 x 42	1"1/4	20	
P337NIELA	33	Nickel- plated brass	Duran	40 x 49	1"1/2	28	
P407LAELA	40		Brass	40 x 49	1"1/2	34.5	
P508LAELA	50	Brass		50 x 60	2"	44	

With filtegrated gasket									
Reference	For hose	Mat	erial	Thr	Diam.				
Kererence	DN (mm)	Hose connection	Nut	mm	thumb	mm			
P081LAENIJ				12 x 17	3/8"				
P082LAENIJ	08			15 x 21	1/2"	6.2			
P084LAENIJ				20 x 27	3/4"				
P101LAENIJ		Brass	Nickel-	12 x 17	3/8"				
P102LAENIJ	10		plated brass	15 x 21	1/2"	7			
P104LAENIJ			1					20 x 27	3/4"
P122LAENIJ	10			15 x 21	1/2"	0.5			
P124LAENIJ	12			20 x 27	3/4"	9.5			



/ IFT Groupe Omerin SAS Zone Industrielle – F 63600 Ambert Tel: +33 (0)4 73 82 32 33 ift@omerin.com

Diam.

mm

12.5

PSM fitting Female with spherical-tapered seat





▶ Composition:

- Brass
- Gas thread according to ISO 228
- Other materials on request (nickel-plated brass, stainless steel, etc.)

▶ Packaging:

- In bags
- Other packaging types on request

Assembly:

PSM fittings can be used on our QUAL IFT® hoses (according to the indications in the table below)

▶ Sealing:

Metal / Metal

► Application:

All low-pressure applications

Thread

thumb

3/4"

mm

20 x 27



➤ IFT fittings must be assembled by scrupulously following the recommended rules and stages in paragraph "Recommendations for use"



For

hose

DN

(mm)

15

Reference

PSM154LAELAJ

Contact us for all your specific requirements

Material

Brass

▶ Fittings for your low-pressure applications / References & Compositions

Without integrated gasket							
Reference	For hose		Thr	Diam.			
Reference	DN (mm)	Material	mm	thumb	mm		
PSM060LAELA	0/		8 x 13	1/4"			
PSM061LAELA	06		12 x 17	3/8"	4.8		
PSM080LAELA	0.0		8 x 13	1/4"	6.2		
PSM081LAELA	08		12 x 17	3/8"	0.2		
PSM101LAELA	10	10	12 x 17	3/8"	7		
PSM102LAELA	10		15 x 21	1/2"	,		
PSM121LAELA			12 x 17	3/8"			
PSM122LAELA	12	Brass	15 x 21	1/2"	9.5		
PSM124LAELA			20 x 27	3/4"			
PSM152LAELA	15		15 x 21	1/2"	12.5		
PSM204LAELA			20 x 27	3/4"	4.5		
PSM205LAELA	20		26 x 34	1"	17		
PSM265LAELA	26		26 x 34	1"	22		
PSM336LAELA	33		33 x 42	1"1/4	29		
PSM407LAELA	40		40 x 49	1"1/2	34.5		



P-Shower fitting Female knurled cylindrical nut





➤ Composition:

- Brass
- Gas thread according to ISO 228

▶ Packaging:

- In bags
- Other packaging types on request

Assembly:

P fittings can be used on our QUAL'IFT® hoses (according to the indications in the table below)

▶ Sealing:

Flat gasket on flat seat

► Application:

Water passage for sanitary applications



➤ IFT fittings must be assembled by scrupulously following the recommended rules and stages in paragraph "Recommendations for use"



Contact us for all your specific requirements

▶ Fittings for your low-pressure applications / References & Compositions

Reference	For hose	Material		Thr	ead	Diameter
Kererence	DN (mm)	Hose connection	Nut	mm	thumb	mm
P082LAENI - MOL	08		Nickel-plated	15 x 21	1/2"	62
P102LAENI - MOL	10	Brass	brass	13 X Z I	1/2	70

Male fixed cylindrical





▶ Composition:

- Brass
- Gas thread according to ISO 228
- Other materials on request (nickel-plated brass, stainless steel, etc.)

➤ Packaging:

- In bags
- Other packaging types on request

Assembly:

M fittings can be used on our QUAL'IFT® hoses (according to the indications in the table below)

▶ Sealing:

Flat gasket on flat seat

► Application:

All low-pressure applications



➤ IFT fittings must be assembled by scrupulously following the recommended rules and stages in paragraph "Recommendations for use"

CUSTOM OFFER

Contact us for all your specific requirements

> Fittings for your low-pressure applications / References & Compositions

Reference	For hose	Material	Thr	ead	Diameter
Reference	DN (mm)	Materiat	mm	thumb	mm
M080NIB			8 x 13	1/4"	
M081NIB	08		12 x 17	3/8"	6.2
M082NIB			15 x 21	1/2"	
M101NIB			12 x 17	3/8"	
M102NIB	10	Nickel-plated brass	15 x 21	1/2"	7
M104NIB			20 x 27	3/4"	-
M121NIA			12 x 17	3/8"	
M122NIB	12		15 x 21	1/2"	9.5
M124NIB			20 x 27	3/4"	
M152LAC	15		15 x 21	1/2"	
M154LAC	15		20 x 27	3/4"	12.5
M202LAA			15 x 21	1/2"	
M204LAC	20		20 x 27	3/4"	17
M205LAC			26 x 34	1"	17
M265LAC	0.4	Brass	26 x 34	1"	00
M266LAA	26		33 x 42	1"1/4	22
M336LAA	22		33 x 42	1"1/4	20
M337LAA	33		40 x 49	1"1/2	28
M407LAA	40		40 x 49	1"1/2	34.5
M508LAA	50		50 x 60	2"	44



/ IFT Groupe Omerin SAS Zone Industrielle – F 63600 Ambert Tel: +33 (0)4 73 82 32 33 ift@omerin.com





➤ Composition:

- Brass or nickel-plated brass
- Gas thread according to ISO 7
- Other materials on request (nickel-plated brass, stainless steel, etc.)

▶ Packaging:

- In bags
- Other packaging types on request

Assembly:

MC fittings can be used on our QUAL IFT® hoses (according to the indications in the table below)

▶ Sealing:

Flat gasket on flat seat

► Application:

All low-pressure applications



➤ IFT fittings must be assembled by scrupulously following the recommended rules and stages in paragraph "Recommendations for use"



▶ Contact us for all your specific requirements

▶ Fittings for your low-pressure applications / References & Compositions

Reference	For hose	Material	Thr	ead	Diameter
Reference	DN (mm)		mm	thumb	mm
MC080LAC	00	2	8 x 13	1/4"	/ 0
MC081LAC	08	Brass	12 x 17	3/8"	6.2
MC101NIC	10	Nickel-plated brass Brass	12 x 17	3/8"	7
MC102LAC			15 x 21	1/2"	·
MC121LAA	4.0		12 x 17	3/8"	0.5
MC122LAC	12		15 x 21	1/2"	9.5
MC152LAC	45		15 x 21	1/2"	10.5
MC154LAC	15		20 x 27	3/4"	12.5
MC204LAC	00		20 x 27	3/4"	4.5
MC205LAC	20	Brass	26 x 34	1"	17
MC265LAC	26		26 x 34	1"	22
MC336LAA	33		33 x 42	1"1/4	28
MC407LAA	40		40 x 49	1"1/2	34.5
MC508LAA	50		50 x 60	2	44







▶ Composition:

- Nickel-plated brass
- Gas thread according to ISO 228
- Other materials on request (nickel-plated brass, stainless steel, etc.)

▶ Packaging:

- In bags
- Other packaging types on request

Assembly:

MR fittings can be used on our QUAL'IFT® hoses (according to the indications in the table below)

▶ Sealing:

Integrated O-ring

► Application:

All low-pressure applications



➤ IFT fittings must be assembled by scrupulously following the recommended rules and stages in paragraph "Recommendations for use"



► Contact us for all your specific requirements

> Fittings for your low-pressure applications / References & Compositions

Reference	For hose	Material	Thread	Length	Diameter	
Reference	DN (mm)		mm	Length	mm	
M0810X1NI18		Nickel-plated	10 x 100	Short		
M0810X1NI46				Long		
M0811X1NI18	0.0		11 x 100	Short		
M0812X1NI20	08	brass	10 100	Short	6.2	
M0812X1NI46			12 x 100	Long		
M0815X1NIB			15 x 100	Short		





► Composition:

- Nickel-plated brass
- Gas thread according to ISO 228
- Other materials on request (nickel-plated brass, stainless steel, etc.)

▶ Packaging:

- In bags
- Other packaging types on request

Assembly:

MB fittings can be used on our QUAL'IFT® hoses (according to the indications in the table below)

▶ Sealing:

Metal / Metal

► Application:

All low-pressure applications



➤ IFT fittings must be assembled by scrupulously following the recommended rules and stages in paragraph "Recommendations for use"



Contact us for all your specific requirements

▶ Fittings for your low-pressure applications / References & Compositions

Reference	For hose	Material	Thread		Diameter (copper tube)	Diam.
	DN (mm)		mm	inches	mm	mm
MB081NIB010		Niekal wlatad	10 17	0/0"	10	
MB081NIB012	08	Nickel-plated brass	12 x 17	3/8"	12	62
MB082NIB014			15 x 21	1/2"	14	

RCP fitting Female angled 90° with flat seat





➤ Composition:

- Brass or nickel-plated brass
- Gas thread according to ISO 228
- Other materials on request (nickel-plated brass, stainless steel, etc.)

▶ Packaging:

- In bags
- Other packaging types on request

Assembly:

RCP fittings can be used on our QUAL'IFT® hoses (according to the indications in the table below)

▶ Sealing:

Flat gasket on flat seat

► Application:

All low-pressure applications



▶ IFT fittings must be assembled by scrupulously following the recommended rules and stages in paragraph "Recommendations for use"



➤ Contact us for all your specific requirements

▶ Fittings for your low-pressure applications / References & Compositions

	Without integrated gasket							
Reference	For hose	Mate	erial	Th	read	Diam.		
Kelerence	DN (mm)	Hose connection	Nut	mm	inches	mm		
RCP080NIENI			_	8 x 13	1/4"			
RCP081NIENI	08			12 x 17	3/8"	6.2		
RCP082NIENI					1/2"			
RCP101NIENI		Nickel-plated brass brass	12 x 17	3/8"				
RCP102NIENI	10		brass	15 x 21	1/2"	7		
RCP104NIENI				20 x 27	3/4"			
RCP122NIENI	10			15 x 21	1/2"	0.5		
RCP124NIENI	12			20 x 27	3/4"	9.5		
RCP152LAELA	45			15 x 21	1/2"	10.5		
RCP154LAELA	15	Brass		20 x 27	3/4"	12.5		
RCP204CNELA			Brass	20 x 27	3/4"	4.5		
RCP205CNELA	20	Nickel-plated copper		26 x 34	1"	17		
RCP265CNELA	26] ''		26 x 34	1"	22		
RCP336NIENI	33	Nickel-plated	Nickel-plated	33 x 42	1"1/4	28		
RCP407NIENI	40	brass	brass	40 x 49	1"1/2	34.5		

Reference	For hose	Mate	Material		read	Diam.
	DN (mm)	Hose connection	Nut	mm	inches	mm
RCP080NIENIJ			Nickel-plated	8 x 13	1/4"	6.2
RCP081NIENIJ	08			12 x 17	3/8"	
RCP082NIENIJ				15 x 21	1/2"	
RCP101NIENIJ		Nickel-plated		12 x 17	3/8"	
RCP102NIENIJ	10	brass	brass	15 x 21	1/2"	
RCP104NIENIJ				20 x 27	3/4"	
RCP122NIENIJ	10			15 x 21	1/2"	
RCP124NIENIJ	12			20 x 27	3/4"	9.5



/ IFT Groupe Omerin SAS Zone Industrielle – F 63600 Ambert Tel: +33 **(0)4 73 82 32 33**

RCPS fitting Female angled 90° with spherical-tapered seat





▶ Composition:

- Brass or nickel-plated brass
- Gas thread according to ISO 228
- Other materials on request (nickel-plated brass, stainless steel, etc.)

▶ Packaging:

- In bags
- Other packaging types on request

Assembly:

RCPS fittings can be used on our QUAL'IFT® hoses (according to the indications in the table below)

▶ Sealing:

Metal / Metal

► Application:

All low-pressure applications

X ASSEMBLY

▶ IFT fittings must be assembled by scrupulously following the recommended rules and stages in paragraph "Recommendations for use"



Contact us for all your specific requirements

▶ Fittings for your low-pressure applications / References & Compositions

	Without integrated gasket						
Reference	For hose	Material		Thread		Diam.	
Reference	DN (mm)	Hose connection			inches	mm	
RCPS080NIENI		Nickel-plated	Nickel- plated brass	8 x 13	1/4"		
RCPS081NIENI	08	brass		12 x 17	3/8"	6.2	
RCPS152LAELA	15			15 x 21	1/2"	12.5	
RCPS204LAELA	20	Brass	Brass	20 x 27	3/4"	17	

		With integ	rated gask			
Reference	For hose	Mate	rial	Th	read	Diam.
Reference	DN (mm)	Hose connection	Nut	mm	inches	mm
RCPS154LAELAJ	15	Brass	Brass	20 x 27	3/4"	12.5



UMM fitting Male-Male Union with flat seat





➤ Composition:

- Brass
- A gas thread according to ISO 228
- B gas thread according to ISO 228
- Other materials on request (nickel-plated brass, stainless steel, etc.)

▶ Packaging:

- In bags
- Other packaging types on request

Assembly:

UMM fittings can be used with flat-seat female fittings: P and RCP

▶ Sealing:

Flat gasket on flat seat

► Application:

All low-pressure applications



➤ IFT fittings must be assembled by scrupulously following the recommended rules and stages in paragraph "Recommendations for use"



Contact us for all your specific requirements

> Fittings for your low-pressure applications / References & Compositions

Reference	Material	A thread		B thr	ead
		mm	inches	mm	inches
UMMOLAG	-	8 x 13	1/4"	0 10	1/4"
UMM10LAG		12 x 17	3/8"	8 x 13	1/4"
UMM1LAG		12 x 17	3/8''	10 17	3/8"
UMM21LAG		15 x 21	1/2"	12 x 17	3/8"
UMM2LAG		15 x 21	1/2"	45 04	1/2"
UMM42LAG		20 x 27	3/4"	15 x 21	1/2"
UMM4LAG		20 x 27	3/4''	20 x 27	3/4"
UMM52LAG		26 x 34	1"	15 x 21	1/2"
UMM54LAG	Brass	26 x 34	1"	20 x 27	3/4"
UMM5LAG		26 x 34	1"		1"
UMM65LAG		33 x 42	1" 1/4	26 x 34	1"
UMM6LAG		33 x 42	1"1/4	22 /2	1"1/4
UMM76LAG		40 x 49	1"1/2	33 x 42	1"1/4
UMM7LAG		40 x 49	1"1/2		1"1/2
UMM87LAG		50 x 60	2"	40 x 49	1"1/2
UMM8LAG		50 x 60	2"	50 x 60	2"



/ IFT Groupe Omerin SAS Zone Industrielle – F 63600 Ambert Tel: +33 **(0)4 73 82 32 33**

ift@omerin.com

UMF fitting Male-Female Flat-seat union





▶ Composition:

- Brass
- Gas thread according to ISO 228
- Other materials on request (nickel-plated brass, stainless steel, etc.)

Packaging:

- In bags
- Other packaging types on request

Assembly:

UMF fittings can be used with flat-seat fittings: P, M, MC and RCP

▶ Sealing:

Flat gasket on flat seat

► Application:

All low-pressure applications



➤ IFT fittings must be assembled by scrupulously following the recommended rules and stages in paragraph "Recommendations for use"



Contact us for all your specific requirements

▶ Fittings for your low-pressure applications / References & Compositions

Reference	Material	Male thread		Female	thread
		mm	inches	mm	inches
UMF01LAG		0 10	4//"	12 x 17	3/8"
UMF0LAG		8 x 13	1/4"	8 x 13	1/4"
UMF10LAG				8 x 13	1/4''
UMF12LAG		12 x 17	3/8"	15 x 21	1/2"
UMF1LAG				12 x 17	3/8"
UMF21LAG				12 x 17	3/8"
UMF24LAG		15 x 21	1/2"	20 x 27	3/4"
UMF2LAG				15 x 21	1/2"
UMF42LAG		20 x 27		15 x 21	1/2"
UMF45LAG			0//"	26 x 34	1"
UMF46LAG			3/4"	33 x 42	1"1/4
UMF4LAG				20 x 27	3/4"
UMF54LAG	Brass			20 x 27	3/4"
UMF56LAG		26 x 34	1"	33 x 42	1"1/4
UMF5LAG				26 x 34	1"
UMF64LAG			4114//	20 x 27	3/4"
UMF65LAG		22 / 2		26 x 34	1"
UMF67LAG		33 x 42	1"1/4	40 x 49	1"1/2
UMF6LAG				33 x 42	1"1/4
UMF75LAG				26 x 34	1"
UMF76LAG		/0 /0	1"1/0	33 x 42	1"1/4
UMF78LAG		40 x 49	1"1/2	50 x 60	2"
UMF7LAG				40 x 49	1"1/2
UMF87LAG		E0 / 0	2"	40 x 49	1"1/2
UMF8LAG		50 x 60		50 x 60	2"



IFT Groupe Omerin SAS
Zone Industrielle – F 63600 Ambert
Tel: +33 (0)4 73 82 32 33
ift@omerin.com

80

UMSM fitting Male Male union with spherical-tapered seat





Composition:

- Brass
- Gas thread according to ISO 228
- Other materials on request (nickel-plated brass, stainless steel, etc.)

Packaging:

- In bags
- Other packaging types on request

Assembly:

UMSM fittings can be used with spherical-tapered fittings: PSM, RCPS

▶ Sealing:

Metal / Metal (A thread) In the thread (B thread)

► Application:

All low-pressure applications



➤ IFT fittings must be assembled by scrupulously following the recommended rules and stages in paragraph "Recommendations for use"



Contact us for all your specific requirements

▶ Fittings for your low-pressure applications / References & Compositions

Reference	Material	Male thread		Male th spherical-	
		mm	inches	mm	inches
UMSM01LAG		0 10	1//"	12 x 17	3/8"
UMSM0LAG		8 x 13	1/4"	8 x 13	1/4"
UMSM10LAG				8 x 13	1/4"
UMSM12LAG		12 x 17	3/8"	15 x 21	1/2"
UMSM1LAG				12 x 17	3/8"
UMSM21LAG			1/2''	12 x 17	3/8"
UMSM24LAG		15 x 21	1/2"	20 x 27	3/4"
UMSM2LAG	Brass		1/2	15 x 21	1/2"
UMSM42LAG		00 07	3/4''	15 x 21	1/2"
UMSM4LAG		20 x 27	3/4"	20 x 27	3/4"
UMSM5LAG		26 x 34	1"	26 x 34	1"
UMSM6LAG		33 x 42	1"1/4	33 x 42	1"1/4
UMSM7LAG		40 x 49	1"1/2	40 x 49	1"1/2
UMSM87LAG		F0. /0	0"	40 x 49	1"1/2
UMSM8LAG		50 x 60	2"	50 x 60	2"

UMSF **fitting**Female male union with spherical-tapered seat





▶ Composition:

- Brass
- Gas thread according to ISO 228
- Other materials on request (nickel-plated brass, stainless steel, etc.)

► Packaging:

- In bags
- Other packaging types on request

Assembly:

UMSF fittings can be used with spherical-tapered fittings: PSM, RCPS

▶ Sealing:

Metal / Metal (A thread) Flat gasket on flat seat (B thread)

Application:

All low-pressure applications



➤ IFT fittings must be assembled by scrupulously following the recommended rules and stages in paragraph "Recommendations for use"



Contact us for all your specific requirements

▶ Fittings for your low-pressure applications / References & Compositions

Reference	Material	Male thread spherical-tapered		Female	thread
		mm	inches	mm	inches
UMSF01LAG		8 x 13	1/4"	12 x 17	3/8"
UMSF0LAG		8 X 13	1/4	8 x 13	1/4"
UMSF10LAG				8 x 13	1/4"
UMSF12LAG		12 x 17	3/8"	15 x 21	1/2"
UMSF1LAG				12 x 17	3/8"
UMSF21LAG				12 x 17	3/8"
UMSF24LAG	Brass	15 x 21	1/2"	20 x 27	3/4"
UMSF2LAG				15 x 21	1/2"
UMSF42LAG		00 07	0//"	15 x 21	1/2"
UMSF4LAG		20 x 27	3/4"	20 x 27	3/4"
UMSF5LAG		26 x 34	1"	26 x 34	1"
UMSF6LAG		33 x 42	1"1/4	33 x 42	1"1/4
UMSF7LAG		40 x 49	1"1/2	40 x 49	1"1/2







▶ Composition:

- Brass + acetal
- Other materials on request (nickel-plated brass, etc.)
- Supplied with 316 L stainless steel claw

• Safety clips

Packaging:

- In bags
- Other packaging types on request

> Assembly:

RR fittings can be used on our QUAL'IFT® hoses (according to the indications in the table below)

▶ Sealing:

Integrated EPDM O-ring

X ASSEMBLY

> IFT fittings must be assembled by scrupulously following the recommended rules and stages in paragraph "Recommendations for use"



Contact us for all your specific requirements

▶ Fittings for your low-pressure applications / References & Compositions

Reference	For hose	Material Material		lable m)
Reference	DN (mm)	Materiat	Α	В
RR10010	10		10	7
RR12012	12	Brass	12	9.5
RR15015	15		15	12.5

➤ Safety clips (OPTIONAL)/ References

Reference	For copper tube Diameter (mm)
CLIPS10	10
CLIPS12	12
CLIPS15	15





IFT Groupe Omerin SAS Zone Industrielle – F 63600 Ambert Tel: +33 (0)4 73 82 32 33

ift@omerin.com







➤ Composition:

- Brass + acetal
- Other materials on request
- ▶ Option:
 - Safety clips
- Packaging:
 - In bags
 - Other packaging types on request

> Assembly:

RRC fittings can be used on our QUAL IFT® hoses (according to the indications in the table below)

▶ Sealing:

Integrated EPDM 0-ring



➤ IFT fittings must be assembled by scrupulously following the recommended rules and stages in paragraph "Recommendations for use"



Contact us for all your specific requirements

▶ Fittings for your low-pressure applications / References & Compositions

Reference	For hose	. Material		lable m)
Reference	DN (mm)	Material	Α	В
RR12C12	12	Nickel-plated	12	9.5
RR15C15	15	brass	15	12.5

➤ Safety clips (OPTIONAL)/ References

Reference	For copper tube Diameter (mm)		
CLIPS12	12		
CLIPS15	15		





Gaskets Fibre / High-temperature fibre / EPDM





Fibre gaskets



High-Temperature fibre / Solar gaskets (JFHT)



EPDM gaskets (JCP)

▶ Composition:

- Fibre gaskets (JF)
- > Vulcanized fibre gaskets
- High-temperature fibre gaskets / Solar (JFHT)
- > Aramid fibre + NBR gaskets
- EPDM gaskets (JCP)
- > EPDM Flat Gaskets

Packaging:

- In bags
- Other packaging types on request

X ASSEMBLY


➤ IFT fittings must be assembled by scrupulously following the recommended rules and stages in paragraph "Recommendations for use"



Contact us for all your specific requirements

▶ Fittings for your low-pressure applications / References & Compositions

	Reference	Dimer	nsions	
JF (Fibre)	JFHT (High-temperature fibre)	JCP (EPDM)	mm	inches
JF0	JFHT0	JCP0EPDM	8 x 13	1/4"
JF1	JFHT1	JCP1EPDM	12 x 17	3/8"
JF2	JFHT2	JCP2EPDM	15 x 21	1/2"
JF4	JFHT4	JCP4EPDM	20 x 27	3/4"
JF5	JFHT5	JCP5EPDM	26 x 34	1"
JF6	JFHT6	JCP6EPDM	33 x 42	1"1/4
JF7	JFHT7	JCP7EPDM	40 x 49	1"1/2
JF8	JFHT8	JCP8EPDM	50 x 60	2"





	Pages	Data sheets
SMS10-20 manual site crimper for DN08 to 20 hoses	88	FT901
▶ K200 portable electric crimper for DN08 to 20 hoses	89	FT902
▶ K300 portable electric crimper for DN08 to 33 hoses	90	FT903
▶ M200 and M400 cutting machines	91	FT904

SMS10-20 for DN08 to 20 hoses Manual site crimper

Description:

- Low-pressure crimping with 6 fingers 1 set for DN10 to 20
- Crimping of all IFT fittings on our QUAL IFT® hoses for diameters DN08 10 13 15 20, max capacity 3/4" nut

Note: an additional set of fingers can be used to crimp DN06 hoses

Specifications:

- Reliable and robust design
- Weight: approx. 20 kg
- Dimensions: L 60 x H 60 x D 15 cm

► Application:

Manual site press for small and medium production runs





K200 for DN08 to 20 hoses Portable electric crimper



▶ Description:

- Crimping using interchangeable jaws
- Crimping our bushings onto our QUAL'IFT® hoses for diameters DN08 to 20

Note: our crimping using an electro-portable gun is only suitable for our hoses and uses specific bushings, sealing for all other supplies (bushings and hoses) is not guaranteed

Specifications:

- Quick crimping
- Automatic piston stop at the end of the crimping process
- Pivoting head to approximately 350°
- 18 V battery gun
- Linear thrust force of approximately 15 kN
- Battery charge time: 15 min
- Gun weight (without jaw) 1.7 kg

Packaging:

Robust plastic case with battery and charger

Application:

Automatic site crimping for small production runs



▶ IFT fittings must be assembled by scrupulously following the recommended rules and stages in paragraph "Recommendations for use"

▶ Jaws for K200

Clamp



Ref: PK200 10-20

Matrices



DN10 / Ref: **MK10**



DN15 / Ref: MK15



DN13 / Ref: **MK12**



DN20 / Ref: MK20



/ IFT Groupe Omerin SAS Zone Industrielle – F 63600 Ambert Tel: +33 **(0)4 73 82 32 33**

ift@omerin.com

K300 for DN08 to 33 hoses Portable electric crimper



▶ Jaws for K300

▶ Description:

- Crimping using interchangeable jaws
- Crimping our bushings onto our QUAL'IFT® hoses for diameters DN08 to 33

Note: our crimping using an electro-portable gun is only suitable for our hoses and uses specific bushings, sealing for all other supplies (bushings and hoses) is not quaranteed

Specifications:

- Quick crimping
- Automatic piston stop at the end of the crimping process
- Pivoting head to approximately 350°
- 18 V battery gun
- Linear thrust force of approximately 32 kN
- Battery charge time: 22 min
- Weight of gun (without jaw) 3.5 kg

▶ Packaging:

Robust plastic case with battery and charger

► Application:

Automatic site crimping for small production runs



➤ IFT fittings must be assembled by scrupulously following the recommended rules and stages in paragraph "Recommendations for use"

Clamp



Ref: PK300 10-20

Matrices



DN10 / Ref: **MK10**



DN15 / Ref: **MK15**



DN13 / Ref: MK12



DN20 / Ref: MK20

Clamp



Ref: **PK300 26-33**

Matrices



Ref: MK26



Ref: MK33



/ IFT Groupe Omerin SAS Zone Industrielle – F 63600 Ambert Tel: +33 (0)4 73 82 32 33 ift@omerin.com



➤ M200

Description:

- Bevel cutting disc Diameter 200 x 1.6 x 30 mm
- Cutting hoses up to DN26

Specifications:

- Easy to transport, ideal for on-site work
- Single lever for bending and cutting the hose
- Power supply: 220 V single-phase / 50 Hz
- Maximum clearance: 50 mm
- Dimensions: L 55 x H 53 x D 43 cm
- Weight: 17 kg

▶ Application:

Portable manual cutter for cutting low-pressure hoses, electrical cables, metal sheathing, plastic sheathing, etc.



➤ M400

▶ Description:

- Bevel cutting disc Diameter 300 x 4 x 30 mm
- Cutting hoses up to DN40

▶ Specifications:

- \bullet Single lever for bending and cutting the hose
- Fitted with a removable protective flap
- Direct start protected by thermal probe
- Power supply: 400 V three-phase / 50 Hz
- Maximum clearance: 65 mm
- Dimensions: L 60 x H 75 x D 52 cm
- Weight: 40 kg

▶ Application:

Manual bench saw for cutting low-pressure hoses







	Pages	sheets
▶ Insulation	94	FT911
Fireproof sheath SILITUBE® X	96	FT912
Thermal protection sheath SILIGAINE® 15C3	97	FT913
► Kit for keeping hoses frost-free STOPGEL®	98	FT914

FC insulation

FC / FCH

➤ Composition:

Closed-cell synthetic rubber foam (elastomer)

► Application:

Thermal insulation, soundproofing, vibration isolation

➤ Packaging:

In 2 m sleeves or roll

▶ Technical data



KEY BENEFITS

- Asbestos-free, expansion gas-free, CFC-free
- Excellent resistance to chemical agents
- Cu and Fe corrosion: meets the requirements of DIN 1988/7
- Fire performance: Euroclass B S3D0: low flammability, self-extinguishing, does not spread fire, no droplets in the event of fire

▶ Thermal insulation and cups / References & Compositions

EF (cup)

	Thermal insulation					Finishir	ng cup re	ference		
Reference	For DN hose (mm)	Thickness	Insulation diameter int. x ext.	EF17	EF22	EF27	EF34	EF42	EF54	EF62
FC18	12		18 x 36	•						
FC22	15		22 x 40		•					
FC28	20		28 x 46			•				
FC35	25	9	35 x 53				•			
FC42	33		42 x 60					•		
FC54	40		54 x 72						•	
FC62	50		64 x 82							•
FCH14	10		15 x 41		•					
FCH18	12		18 x 44			•				
FCH22	15		22 x 48			•				
FCH28	20	-	28 x 54				•			
FCH35	25	13	35 x 61					•		
FCH42	33		42 x 68						•	
FCH54	40		54 x 80							•
FCH62	50		64 x 90	Can	be held in	place with I end of the	olack adhes heat insula	sive protect ating sleeve	ive tape on	each



▶ Thermal insulation and cups / References & Compositions

Thermal insulation				Protecti	ve cup r	eferenc	е			
Reference	For hose DN (mm)	Thickness (mm)	Insulation diameter int. x ext. (mm)	EF17	EF22	EF27	EF34	EF42	EF54	EF62
FCH214	10		14 x 32	C		in place w ch end of th				pe
FCH218	12		18 x 36			•				
FCH222	15		22 x 60				•			
FCH228	20	10	28 x 66					•		
FCH235	25	19	35 x 73						•	
FCH242	33		42 x 80						•	•
FCH254	40		54 x 92	Can be held in place with black adhesive protective tape					pe	
FCH262	50		62 x 100	at each end of the thermal insulation sleeve		'				
FCH318	12		18 x 68						•	
FCH322	15		22 x 72						•	
FCH328	20		28 x 78							•
FCH335	25	25	35 x 85							
FCH342	33		42 x 92	Can be held in place with black adhesive protective tape at each end of the thermal insulation sleeve			pe			
FCH354	40		54 x 104							
FCH362	50		62 x 112							



▶ Composition:

Mineral fibre braided sheath with silicone coating, waterproof and flame-retardant

► Application:

Protection and insulation of bundles of water, gas, compressed air or hydraulic fluid hoses against environmental aggressions (presence of flames, splashes of molten metal or glass, episodic very high temperatures, vapour sprays, etc.)

▶ Packaging:

On request: contact us

▶ Technical data



Operating temperature -60°C to +250°C



KEY BENEFITS

- Point flame resistance and tightness
- Excellent flexibility at low temperatures: SILITUBE® X does not harden, does not flake or soften
- Self-extinguishing-meets with test VW-1 requirements, according to standard UL 1441
- Swells slightly in the presence of hydrocarbons
- Verv flexible

> Accessories - Sheaths / References & Compositions

Internal diameter	SILITUBE® X				
Nominal value (mm)	Nominal wall thickness	Approx. linear density (kg/km)			
8		120			
10		140			
13		200			
16		220			
19		340			
22	4	360			
25		380			
32		480			
38		680			
45		720			
51		750			

Self-extinguishing – meets with test VW-1 requirements, according to standard UL 1441



▶ Composition:

Fibreglass braided sleeving with silicone coating

▶ Application:

Thermal protection for hoses and rigid or flexible piping

Packaging:

In spools of 20m to 100m (more information in the table below)

▶ Technical data



Operating temperature -60°C to +250°C

KEY BENEFITS

- ► Good resistance to moisture, ozone and UV radiation
- Good resistance to common chemical atmospheres
- ➤ Self-extinguishing meets with test VW-1 requirements, according to standard UL 1441
- Very flexible
- ➤ Halogen-fre

▶ Accessories - Sheaths / References & Compositions

Internal dia	meter		SILIGAINE® 15C3	
Nominal value (mm)	Tolerance (mm)	Minimum wall thickness	Approx. linear density (kg/km)	Spool packaging
8	+/- 0.25	0.40	24.9	
10	+/- 0.50		33.3	
12	+/- 0.50	0.50	54.6	100
14	+/- 1.0		77.2	
16	+/- 1.0	0.60	92.7	
18	+/- 1.0	0.85	112	
20	+/- 1.0	0.75	134	50
22	+/- 1.0	0.90	158	
25	+/- 1.0	0.90	197	
30	+/- 2.0	1.00	267	0.5
35	+/- 2.0	1.10	327	25
40	+/- 3.0	1.30	389	
45	+/- 4.0	1.50	480	00
50	+/- 5.0	1.60	580	20



STOPGEL® Kit for keeping hoses frost-free





▶ Composition:

Frost-proof heating cable with thermostat and power plug, along with the accessories needed for installation

► Specifications:

- Voltage 230 V 50 Hz
- Double insulation
- Protection class II
- Power 15 W/m
- Flat shape 5 x 7 mm for better heat transfer
- 1 m supply section at one end only
- Electrical connection plug included
- Thermostat built into end of cable

STOPGEL® anti-freeze heating cords protect hoses from freezing.

▶ Packaging:

Individual packaging including:

- A STOPGEL® heating cable
- An electric tracing signal label
- A roll of adhesive tape for fixing the heating cable
- Clamps for fixing the thermostat
- Instructions for installation and assembly of the kit

▶ Technical data



Operating temperature -30°C to +80°C







KEY BENEFITS



⚠ CAUTION

Cables should never be cropped to reduce the length of the cold outlets. The round, domed part of the thermostat (sensor) must be in contact with the hosework

► Accessories - Antifreeze heating cable / References

STOPGEL®				
Reference	Length (m)	Power (W ± 10%)		
STOPGEL-03	3	45		
STOPGEL-05	5	75		
STOPGEL-07	7	105		
STOPGEL-10	10	150		
STOPGEL-15	15	225		



IFT Groupe Omerin SAS Zone Industrielle – F 63600 Ambert Tel: +33 (0)4 73 82 32 33

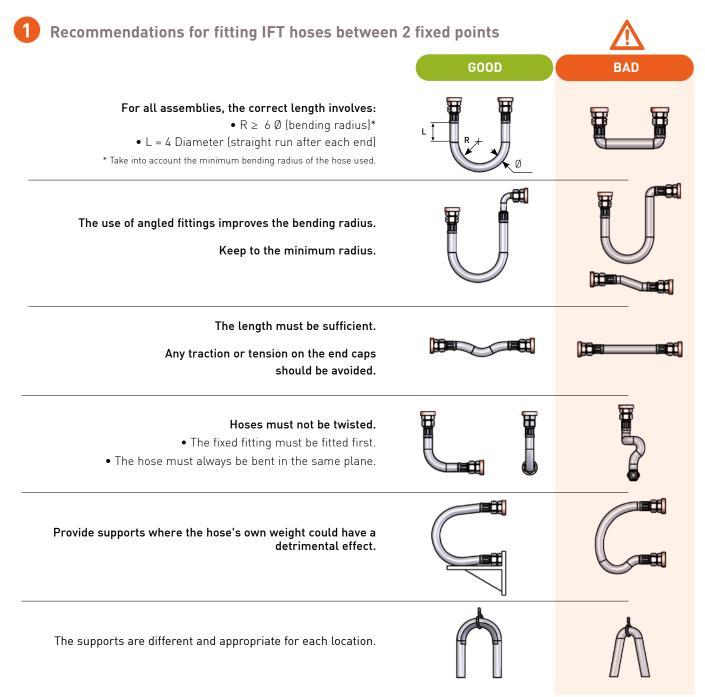


RECOMMENDATIONS FOR USE OF THE HOSES AND TECHNICAL FORM

	Pages
➤ General recommendations for hose use	100
➤ Operating instructions for low-pressure crimping presses	102
➤ Technical form	103
➤ General terms and conditions of sale	110







2 Tightening swivel nuts for gas threads

Our nuts are suitable for cylindrical threads only.

The seal, either via a gasket or metal-to-metal, is by simple locking in place with a spanner.

Nut tapping (inches)	"	1/8	1/4	3/8	1/2	3/4	1	1"1/4	1"1/2	2
Max torque (in N.m)	N.m	10	20	25	25	40	50	60	60	70

Tightening with a tool that could damage the nut (multi-grip pliers - pin spanner) should be avoided. A visual check after tightening is necessary. For tap connections (M8x100, M10x100, M11x100, M12x100) max torque of 8 N.m recommended.



IFT Groupe Omerin SAS
Zone Industrielle – F 63600 Ambert
Tel: +33 (0)4 73 82 32 33

ift@omerin.com

3 General instructions for fitting hoses

- All our hoses are inspected: however, an anomaly can always escape inspection, just as damage can occur during transport or handling.
- Also, before fitting a hose, we ask the fitter to carry out a final check.
 An anomalous hose (damaged fitting or braid, non-crimped/poorly crimped, oxidized or split bushing, etc.) must not be fitted under any circumstances.
- When fitting hoses, observe the minimum bending radius and avoid tensioning, pulling or twisting the hose (use 2 suitable spanners).
 Simple locking in place is sufficient for a gasket or metal/metal seal.
- Bushings for hoses fitted for very cold water must be stainless steel (air conditioning).
- Each hose must be fitted with at least one fitting with a swivel nut.
- Do not use the hose as an expansion coupling (when connecting fixed straight columns); in this case, use elbows and make an expansion loop after consulting us.
- Do not fit two hoses end to end.
- Do not position a hose against a rough or rough plastered wall, metal sheets or sharp-edged objects, as these could destroy the braid by friction when the taps are opened and closed.
- Our nut fittings have a cylindrical thread and are sealed at their seat (by gasket if flat seat, metal/metal if spherical-tapered seat). Adapting a male fitting or tapered thread directly to it without a union is prohibited, as is using any other type of seal: oakum, grease, etc.
- Our EPDM rubber hoses are designed exclusively for the passage of raw water or glycol solutions. In the case of water treatment, the customer must check the chemical compatibility of the components; do not use amine or mineral oil-based additives.
 If in doubt, contact us.

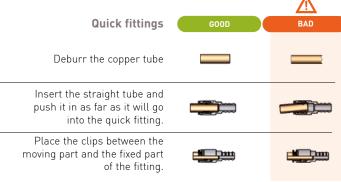
- Do not fit hoses near hot parts exceeding 100°C.
- Keep rubber and plastic hoses away from flames: blowtorches, soldering lamps, matches, etc. BEWARE OF WELDING near hoses; protect them well.
- For outdoor use (solar collectors, swimming pools, etc.) use EI (stainless steel), ETV (U.V. resistant textile) or IPO (all stainless steel) hoses if temperature >110°C.
- If the hose freezes, thaw with hot water.
- Crossings of partitions, slabs, floors must be made under a protective sheath allowing the passage of the hose equipped with its fittings.
 Embedding a hose in a slab or partition, even plaster, is strictly forbidden.
- All hose installations must be easily accessible, and a hose change should not take more than 15 minutes. This change must not cause any damage to the wall, partition or floor; if it does, fit in the traditional way. All hoses must be replaceable. Hoses must not be laid in the thickness of a slab without direct access to the fittings.
- All installations involving hoses must be tested at 1.5 times the operating pressure before commissioning. This pressure should be maintained for $\frac{1}{2}$ an hour during the test.
- Beware of the risk of an iron/copper "galvanic couple": use suitable iron/iron or brass/copper fittings.
- For the construction sector, do not forget that all completed installations must be pressure-tested (in accordance with EN DTU in force).
- Sealing is the responsibility of the fitter, except for fittings with integral seals.

General transport and storage instructions

- Avoid storing hoses near an electric motor ozone source, fluorescent lamps, etc.
- Observe the bending radius on the packaging.

- If possible, leave the hoses in their original packaging before use.
- Avoid impacts.

5 Specific recommendations for use



Expansion loop

Axial load:
Use elbows and fit the hose in a U-shape.

Twist:
Align the fittings and hoses.

Can only be fitted to copper hoses complying with standard NF EN 1057

N.B.

- If the crimping is not carried out in our workshops, the company carrying out the crimping is responsible for its work and must carry out checks on samples in accordance with our crimping instructions.
- Our LP hoses are marked IFT, with the nominal diameter, the date of manufacture and, where applicable, the approval name and technical evaluation number, on the crimping bushings.



/ IFT Groupe Omerin SAS Zone Industrielle – F 63600 Ambert Tel: +33 **(0)4 73 82 32 33**

/ ift@omerin.com



	SMS 10-20	K200 K300
1 - Installation Low-pressure hose and fittings		
Use only IFT hose components, fittings and crimp bushings - otherwise consult us	•	•
When fitting bushings to hoses with external braid, use adhesive tape to prevent the braid from "kinking"	•	•
Assembly must be carried out without any particular effort - a lubricant suitable for the hose can be used - please consult us	•	•
Crimping the fitting resting on its stop and centred on the length of the bushing	•	•
2 - Crimp setting and action		
Operate the control lever to the stop of the circular ring on the barrel DO NOT USE AN EXTENSION	•	
➤ Comprehensive instructions for use enclosed with machines	•	•
3 - Press maintenance		
Verification and lubrication of crimping fingers (monthly check)	•	•
Checks on moving parts (monthly check)	•	•
4 - Checking low-pressure crimps		

Visual checks:

- Presence of crimping
- Crimp positioning and evenness on the bushing
- Check that the braid is not twisted under the bushing

Pressure tests:

- Pressure tests according to DTU in force
- Test at 1.5 times maximum operating pressure on 5% of hoses (reusable samples)
- Burst tests on 1% of hoses (destructive tests)

5 - Warranties

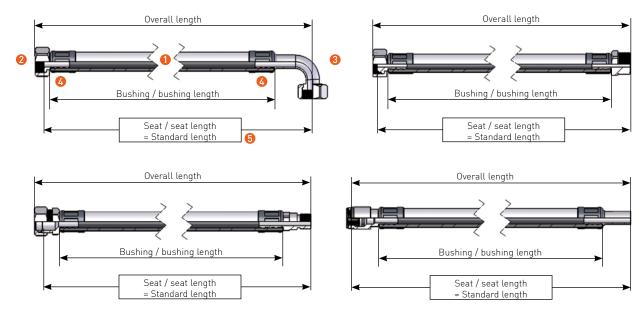
- IFT only guarantees the components if they are all supplied by IFT, but not the crimping.
- The crimping operation must be covered by your own insurance, which you should notify in advance.
- Law no. 78-12 of 04.01.78 on participation in the building process applies to this operation.





Presentation of a hose

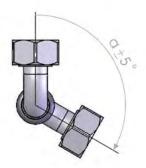
1 • Length



NB: Length tolerance: ± 2%

2 • Orientation

For a hose with 2 angled end-pieces, also specify the value of the angle in the direction shown in the figure below (a).



3 - Quick IFT hose designation

See 1st diagram above, designation successively contains:

- 1 The hose reference
- 2 The 1st fitting reference
- 3 The 2nd fitting reference

- 4 The reference of the crimp bushings or clamping system
- 5 Standard hose length (unless specified)

Example:

ET10	P101NIENI	RCP101NIENI	DI10	500 MM	
0	2	3	4	6	



IFT Groupe Omerin SAS Zone Industrielle – F 63600 Ambert Tel: +33 (0)4 73 82 32 33

ift@omerin.com



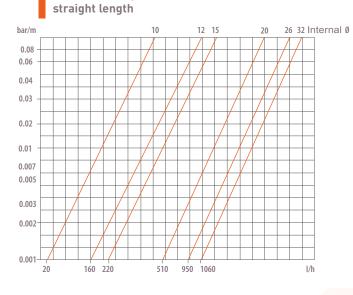


2 Threads and fittings shown

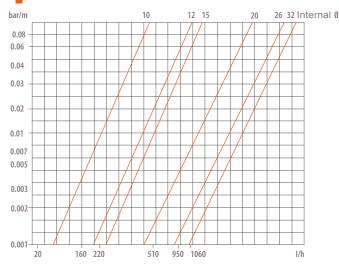
Туреѕ	BSP flat bottom	BSP tapered gas	BSP
Assemblies	Annylog Soulous		
Seal	By compressing a flat gasket between 2 flat faces	By wedging oakum or PTFE tape between tapered male and female threads cylindrical or tapered	Metal / Metal on male spherical-tapered seat in 60° female cone
Thread	Gas	Gas	Gas
Types	JIC		SAE
Assemblies			
Seal	Metal / Metal on male tapered seat and 74° fo	emale cone male taper	Metal / Metal on ed seat and 90° female cone
Thread	UNF		UNF

3 Pressure loss in rubber hoses - Fluids / Water

Pressure loss per metre of hose



Pressure loss at both straight fittings



N.B.: For bent hose runs and angled fittings, add the singular pressure losses to be calculated according to the rules of the trade.



/ IFT Groupe Omerin SAS Zone Industrielle – F 63600 Ambert Tel: +33 (0)4 73 82 32 33 ift@omerin.com



Hoses	EI06	E108	EI10	EI12	EI15	El20	El26	El33	E140	EI50
Internal diameter (mm)	6	8.5	9.5	12	15	20	26	33	40	50
External diameter (mm)	10	12	14	18	22	28	35	43	50	61
Min bending radius (mm)	40	48	60	72	88	112	140	172	392	488
Fitting clearance diameter (mm)	4.6	6	7	9	12.5	16.5	21	27.5	35	44
Flow rate at 3 bar (I/min)	19	32	45	72	99	150	220	410	750	1100
Operating pressure (bar)	16	16	16	16	16	10	10	6	6	6
Max temperature (°C)	90	90	90	90	90	90	90	90	90	90





5 Conversion factors for metric and Anglo-Saxon measurements

Measurement of	US/GB UNITS	METRIC UNITS	US/GB>SI	SI>US/GB
Lengths	Inch (in)	Metre (m) millimetre (mm)	(in) x 0.0254 = (m) (in) x 25.4 = (mm)	(m) $\times 39.370 = (in)$ (mm) $\times 0.0393 = (in)$
Pressure	Pound/square inch = Pound/Sq Inch (PSI) (PSI) (Bar) (Bar)	Newton/square metre = (N/m²) Bar (Bar) (Kg/cm²) (N/m²)	(psi) x 6.8948 x 10 ³ = (N/m²) (psi) x 0.0689 = (Bar) (Bar) x 0.9806 = (Kg/cm²) (Bar) x 100000 = (N/m²)	(N/m²) x 1.450 x 10 ⁴ = (PSI) (Bar) x 14.504 = (psi) (Kg/cm²) x 1.0197 = (Bar) (N/m²) x 10 ⁻⁵ = (Bar)
Temperature	Degree Fahrenheit (°F)	Degree Celsius (°C)	(°F-32)/1.8 = (°C)	(°C x 1.8) + 32 = (F°)
Moment	Pound-inch Pound-inch = (lb, – in)	Newton metre = (N.m)	(lb ₁ -14) x 0.113 = (N.m)	(N.m) x 8.8507 = (_{inf} - in)
Volumes	US Gallon (USGal) GB Gallon (GBGal) Cubic Inch (in³)	(dcm³) = litre Litre = (dcm³) Litre = (dcm³)	(USGal) x 3.785 = (dcm³) (GBGal) x 4.546 = (dcm³) (in³) x 0.0164 = (dcm³)	(dcm³) x 0.2641 = (USGal) (dcm³) x 0.299 = (GBGal) (dcm³) x 60.98 = (in³)
Flow rates	(in³/min) US Gallon/hour = (USGal/h) GB Gallon/hour = (GBGal/h)	Litre/min (l/min) (m³/h) (m³/h)	$(in^3/min) \times 0.0164 = (l/min)$ $(USGal/h) \times 0.0038 = (m^3/h)$ $(GBGal/h) \times 0.0045 = (m^3/h)$	(l/min) x 60.98 = (in³/min) (m³/h) x 264.2 = (USGal/h) (m³/h) x 220 = (GBGal/h)



A Very good B Good C Relatively good		POLYESTER	POLYETHYLENE	POLYAMIDE	PTFE		NITRILE	EPDM	SILICONE		STEEL	ALUMINIUM	BRASS		A Very good B Good C Relatively good	
D Not compatible		ار ا	H	, OLY			z		 		ESS	$\stackrel{\leq}{\Box}$			D Not compatible	
Compatibility unknown		4	,OLY	ш							STAINLESS	⋖			Compatibility unknov	
1 Satisfactory at room tem	perature		"								316 ST				1 Satisfactory at room 2 Satisfactory up to 50°	
2 Satisfactory up to 50°C 3 Satisfactory for 0-ring											AISI 3'				3 Satisfactory for 0-rin	
						-	-							•	CILL	-
Acetaldehyde Acetamide		-	A	A 1	A	D D	D A	A	В	В	A	B	Α_	C D	_ Sulpnuric acid	
Acetone		В	B1	A	A	D	D	A	В	A	A	A	Α	A	A	con
Acetylene		А	D	Α	Α	A 1	В	Α	В	Α	Α	Α	В	Α	D	cor
Acetic acid		-	A 2	D	Α	D	C 3	Α	С	D	В	В	D	D	B Tannic acid	
	20%	-	Α	D	Α	D	В	Α	В	В	Α	В	D	D	B Tartaric acid	
	80%	-	D	D	Α	С	C 3	Α	В	D	В	В	D	D	B Alcohol (Ethanol)	
	glacial	A 1	D	В	Α	D	С	В	В	С	Α	В	-	D	B Amyl alcohol	
Arsenic acid		-	B 2	C 1	Α	A 1	A 2	A 2	Α	A 2	A 2	D	D	D	A Butyl alcohol	
Boric acid		A 1	A 2	В	Α	A 2	Α	Α	Α	B 2	A 1	D	-	D	B Ethyl Alcohol	
Hydrobromic acid	20%	-	B 2	D	-	B 2	D	Α	D	D	D	D	D	D	D Isobutyl alcohol	
	100%	-	B 1	D	Α	A 1	D	Α	D	D	D	D	D	D	D Isopropyl alcohol	
Butyric acid		B 1	D	C 1	A 2	B 1	D	В	D	B 2	B 2	В	-	D	C Methyl alcohol	
Carbolic acid (phenol)		D	D	D	Α	D	D	В	D	В	В	Α	D	D	D Propyl alcohol	
Hydrochloric acid	20%	В	A 2	D	Α	A 2	-	Α	D	D	D	D	-	D	D Aluns	
	37%	С	B 2	D	Α	В	В	С	В	D	D	D	-	D	D Anhydrous ammonia	
	100%	-	-	D	Α	D	D	D	D	D	D	D	D	D	D Ammonia	
Chloroacetic acid		D	D	D	Α	B 1	D	В	D	B 1	A 1	D	D	D	D Liquid ammonia	
Chlorosulfonic acid		D	D	D	Α	D	D	D	D	D	B 2	С	В	D	D Acetic anhydride	
Chromic acid	5%	D	D	D	Α	A 2	Α	Α	С	В	Α	С	D	D	D Phthalic anhydride	
	10%	D	D	D	Α	A 2	D	С	С	В	В	D	D	D	D Aniline	
	30%	D	D	D	Α	A 1	D	В	С	B 2	B 2	D	D	D	D Asphalt	
	50%	D	D	D	Α	D	D	В	С	С	B 2	D	D	D	D Benzene	
Citric acid		A 1	D	A 1	Α	B 2	Α	Α	Α	B 1	A 2	С	D	D	D Benzaldehyde	
Cresylic acid		-	B 1	D	Α	D	D	D	D	A 1	Α	B 2	-	Α	B Sodium Bicarbonate	
Hydrocyanic acid		С	A 2	В	Α	В	В	В	С	B 1	Α	Α	D	D	D Potassium dichromate	
Hydrofluoric acid	20%	-	A 2	C 1	Α	В	D	D	D	D	D	D	-	D	B Beer	
	50%	D	A 1	D	Α	B 1	D	D	D	D	D	D	-	D	B Calcium bi	
	75%	D	C 1	D	Α	С	D	С	D	D	D	D	-	D	B Borax (sodium borate)	
	100%	D	-	D	Α	С	D	D	D	B 1	B 1	D	-	D	B Bromine	
Formic acid		В	D	D	Α	A 1	С	Α	В	B 1	A 1	Α	D	D	C Potassium bromide	
Fatty acids		-	D	A 1	Α	Α	В	D	С	В	Α	Α	С	С	D B	
Lactic acid		D	A 1	В	Α	B 1	Α	Α	Α	B 1	B 1	В	D	D	B Butane	
Malic acid		-	B 2	Α	Α	A 2	Α	D	В	Α	A 2	B 1	В	-	D Ethylene bromide	
Muriatic acid (Hydrochloric acid)															Ammonium Carbonate	
Nitric acid	5-10%	С	В	D	Α	A 1	D	A 1	С	Α	Α	Α	D	D	D Barium carbonate	
	20%	D	С	D	Α	A 1	D	A 1	D	Α	Α	D	D	D	D Magnesium carbonate	
	50%	D	B 1	D	Α	B 1	D	D	D	A 2	A 1	D	D	D	D Potassium carbonate D Sodium Carbonate	
	concentrated	D	C 1	D	Α	B 1	D	D	D	A 1	A 1	D	D	D	5	
Oleic acid (tallow)		A	C 2	Α	Α	C 2	В	В	D	A	A	A	D	-	A Chlorine in solution	
Oxalic acid		D	A 2	B 2		В	D	A	В	В	Α	A	D	С	B Anhydrous liquid chlorine	
Palmitic acid		Α	-	A	A 2	B1	A 2	B 1	D	B1	A 1	В	D	-	B Dry chlorine	
Phosphoric acid	≤ 40%	-	A	B1	A	В	D	В	C	D	C	C	D	D	D Ethylene Chlorohydrin	
D: : ::	> 40%	-		B 1	A	В	D	В	D	D	D	C	D	D	D Chlorobenzene Chlorobromomethane	
Picric acid		-	A	C 1	A	D	C	В	D	В	В	C	-	A	011 (
Salicylic acid		-	B 2 B 1	A 1	A 2	B1	В	A	-	B 2 B		B2	-	A		
01 1 11			1 W 1	A 2	Α	B 2	В	В	I K	I R	Α	В	D	С		
Stearic acid Sulphurous acid		С	B 2	D	A	A 2	B 1	В	D	B 1	В	B 1		D	D Aluminium chloride	

A Very good		PL/	_	_	_	-	STOM	ERS	L	N	1ET	AL	s	_
B Good	TER	ENE	11DE	PTFE	PVC	SILE	EPDM		STEEL	STEEL	MNI	BRASS	RON	PER
C Relatively good	POLYESTER	POLYETHYLEN	POLYAMIDE	-		NITRIL	苗		S ST	S ST	ALUMINIUI	BR	CAST IRON	COPPER
D Not compatible Compatibility unknown	P	팆	POL						VES	ALES	ALU		CA	
1 Satisfactory at room temperature		<u> </u>							AISI 304 STAINLESS	316 STAINLESS				
2 Satisfactory up to 50°C									304	316				
3 Satisfactory for 0-ring									AISI	AISI				
Sulphuric acid 75-100%	С	B 1	D	Α	D	С	B 1	D	С	D	D	-	D	D
< 10%	Α	A 1	C 1	Α	A 1	A 1	Α	С	D	В	D	-	С	-
concentrated cold	В	С	D	Α	D	D	С	D	С	В	В	-	D	-
concentrated hot	С	D	D	Α	D	D	D	D	D	С	D	-	D	-
Tannic acid	A	B 2	C 1	Α	A 1	Α	Α	В	B 1	Α	С	В	С	A
Tartaric acid	С	A 1	B 2	Α.	A 1	A	В	A	C 2	C 2	B1	D	С	A
Alcohol (Ethanol)	-	В	A 1	Α	С	С	Α	В	Α	Α	В	Α	В	Α
Amyl alcohol	A 1	B 2	A 1	A	A 2	В.	Α.	D	Α.	Α	В	A 1	В	A
Butyl alcohol	B 1	B 2	B 1	A 2	C 1	A	Α.	В	Α	A 1	В	-	-	В
Ethyl Alcohol	-	В	A 1	A	C	С	A	В	A	A	В	Α	В	Α
Isobutyl alcohol	-	A 2	A 1	A 2	A 1	В	A	A	Α	A	В	-	C	-
Isopropyl alcohol	- В	A 2	D	A 2	A 1	В	A	A	В	В	B	-	A	B n 1
Methyl alcohol	R	A 1	B 1	A	A 1	A	A	A	A	A	A 1	A	A	B 1
Propyl alcohol Aluns	- D	A 2	D	A	A 1	A	A A 1	A A 1	Α	A	A	Α	A D	A C
	D	B 2	A A 1	A	- A 2	В	A	C	_	A A 2	A A 1	- D	A	D
Anhydrous ammonia 10%		C 1	A	A	B 1	А			A	A Z				U
	-	C 1	А В 1	A	A 1	C	A	-	A B 2	A A 2	A2 A	-	A	-
Liquid ammonia	C	D	A 1	A	D	D	В	C	В	A	A 1	D	D	В
Acetic anhydride Phthalic anhydride	·	l D	A I	A	D	D	A	-	А	A	A	-	-	С
Aniline	D	С	A 2	A	C 1	D	В	В	A	В	C	D	C	D
Asphalt	в 1	A 1	A	A 1	A 2	В	D	D	В	A	A	в 1	A	A
Benzene	С	C 1	A 1	A	C 1	D	D	D	В	В	В	- I	A	В
Benzaldehyde	В	A 1	A 1	A 1	D	D	A	D	В	В	В	-	A	В
Sodium Bicarbonate	_	A 2	A	A	A 2	A 1	A2	A	А	A 1	D	D	C	В
Potassium dichromate	С	A	Б В 1	A	A	A 1	A 1	Α	В	B 1	В	-	A	В
Beer	A 1	A 2	A 1	A	A 2	A	A	Α	A	A	A	В	D	В
Calcium bi	В	A 1	A 2	A	В	Α	D	Α	В	Α	D	_	_	_
Borax (sodium borate)	A 1	A 2	A	A	A 1	В	A	В	A	Α	B 1	-	Α	В
Bromine	D	D	D	A	C 1	D	D	D	D	D	D	-	-	_
Potassium bromide	-	Α	A 1	Α	Α	Α	A 1	A 1	В	В	C 1	-	D	
В														
Butane	-	C 1	A 2	Α	C 1	Α	D	D	A 2	A 2	Α	-	-	С
Ethylene bromide	-	D	-	Α	D	D	D	D	В	В	В	-	-	В
Ammonium Carbonate	-	B 2	A 1	Α	A 2	В	Α	С	В	В	В	D	В	D
Barium carbonate	-	B 2	A 1	Α	A 2	A 2	Α	-	B 1	В	D	B 1	Α	Α
Magnesium carbonate	-	В	-	A 1	В	A 2	Α	-	В	В	Α	-	-	Α
Potassium carbonate	D	A 1	Α	-	Α	Α	A 1	-	В	В	D	-	С	В
Sodium Carbonate	-	B 2	B 1	Α	A 2	Α	A 2	Α	Α	Α	D	В	В	Α
Chlorine in solution	-	B 1	C 1	Α	A 2	D	С	D	С	С	D	D	-	D
Anhydrous liquid chlorine	-	D	D	Α	D	D	В	D	C 1	С	D	D	D	-
Dry chlorine	D	D	D	Α	D	В	Α	D	A 1	В	C 1	D	D	Α
Ethylene Chlorohydrin	-	D	D	Α	D	D	В	С	В	В	В	В	-	В
Chlorobenzene	D	C 1	D	В	D	D	D	D	Α	В	Α	B 1	В	В
Chlorobromomethane	-	Α	С	Α	D	D	В	D	-	-	-	-	В	В
Chloroform	D	C 1	А	A 1	D	D	D	D	Α	Α	B 1	B 1	В	Α
Ammonium chloride	A 1	A 2	В	Α	A 2	В	Α	С	С	B 2	B 1	D	D	D
Aluminium chloride	С	B 2	B 1	Α	A 2	Α	Α	В	В	В	D	D	D	В
Amyl chloride	-	D	C 1	Α	D	D	D	D	A 2	A 2	A 1	-	Α	Α
			,											



/ IFT Groupe Omerin SAS Zone Industrielle – F 63600 Ambert Tel: +33 (0)4 73 82 32 33 ift@omerin.com Non-contractual information subject to change without notice

A Very good	~	_	_	ICS		Ш	STOM	_	١.	-	_	AL:	<u> </u>	٦.
B Good	POLYESTER	POLYETHYLENE	POLYAMIDE	PTFE	PVC	NITRILE	EPDM	SILICONE	304 STAINLESS STEEL	STAINLESS STEEL	ALUMINIUM	BRASS	CAST IRON	COPPER
Relatively good	ΙΥF	불	K	_		<u>\</u>	Ш	2	SS S	SS S	Ĭ	B	ST	C
Not compatible Compatibility unknown	P0	KE	PO					0,	R	RE	4		2	
Satisfactory at room temperature		PO							STAII	STAII				
2 Satisfactory up to 50°C									304	316				
3 Satisfactory for O-ring									AISI	AISI				
Barium chloride	B 1	A 1	Α	Α	A 1	Α	Α	Α	A 1	A 1	D	B 1	С	В.
Benzyl chloride	-	-	A 2	-	-	D	D	D	C 1	B 1	D	-	-	D
Calcium chloride	A 1	B 2	A 1	Α	С	Α	Α	Α	C 2	B 2	D	-	С	D
Copper chloride	A 1	-	D	Α	A 1	Α	Α	A 1	D	D	-	-	-	-
Ethyl chloride	С	C 1	A 1	Α	D	Α	Α	D	Α	Α	В	Α	С	В
Ferrous Chloride	-	A 2	D	Α	Α	Α	-	-	D	D	D	D	D	В
Ferric chloride	С	A 1	Α	Α	Α	Α	Α	В	D	D	D	D	D	D
Magnesium Chloride	С	A 1	A 1	Α	В	A 2	Α	А	D	D	D	D	D	Α:
Mercury chloride	В	Α	D	Α	Α	Α	A 1	-	D	D	D	D	D	D
Methyl Chloride	-	C 1	B 1	A	D	D	D	D	A	A	D	A	D	-
Methylene chloride	D	D	C 1	Α	D	D	C 1	-	В	В	C	Α	В	В
Nickel chloride	-	A	C 1	A	A	A 1	A 1	A	D	C	D	D	D	-
Potassium Chloride	В	A 1	A 1	A	A	A 1	A 1	A	B1	A 1	D	D	A	В
Sodium Chloride	A	A 2	A 1	A	A 2	A	A	A	В	В	С	D	D	В
Sulphur Chloride	-	C 1	A 1	A A 2	C 1 D	D	D	С	D	D A 1	D D	D	D B	В
Vinyl chloride	-	- D 2	A1					_	B2	A 1	B 1	-		
Copper cyanide	-	B 2	D A 2	В	A 2	A	A	A	В	В	D D	D	A C	D
Mercury Cyanide Potassium cyanide solution	В	A	A 1	A	A	A 1	A 1	A	B 1	B 1	D	D	В	D
Sodium cyanide	В	A 2	A 1	A	A 2	A	A 2	A	A 1	B 1	D	D	A	D
Cyclohexane	A 1	B 1	A	A	D	В	D	D	A 1	А	A	A	В	В
Cyclohexanone		D	A	A	D	D	В	D	A 1	A 2	A	_	В	В
Diacetone alcohol	_	B 1	A	A	B 1	D	A	D	A	A	A 1	Α	A	_
Dichlorobenzene	-	_	D	Α	D	D	D	D	_	B 1	B 1	-	_	-
Ethylene Dichloride	С	D	A 1	Α	D	D	С	D	В	В	A 1	В	Α	-
Diethyl ether	-	D	Α	Α	D	D	С	D	А	Α	B 1	B 1	С	Α
Diethylamine	-	D	Α	D	D	С	В	В	Α	Α	В	Α	В	Α
Diethylene glycol	-	B 2	A 1	A 2	C 1	A 2	A 2	B 1	A 1	Α	B 1	-	Α	-
Dimethylaniline	-	-	Α	Α	D	D	B 2	D	B 2	B 2	A 2	-	-	-
Dimethylformamide	-	Α	Α	D	D	D	В	С	Α	В	A 1	-	-	А
Diphenyloxide	-	-	-	A 1	D	Α	D	С	B 1	Α	B 1	-	Α	А
Water < 80	o°C A	A 2	A 1	Α	В	D	Α	В	Α	Α	В	D	D	В
Seawater	А	A 2	A 2	Α	A 2	D	A 2	A 1	С	С	В	D	D	В
Distilled water	-	A 2	A 1	Α	A 2	D	Α	С	Α	Α	Α	Α	D	В
Salt water	А	A 2	A 2	Α	В	D	Α	В	В	В	В	D	D	В
Hydrogen peroxide 1	0% -	Α	C 1	Α	A 1	D	Α	А	B 2	В	Α	-	С	D
3	0% -	C 2	D	Α	A 1	D	В	В	B 2	В	А	-	В	D
5	0% -	C 2	D	Α	A 1	D	В	В	B 2	A 2	Α	-	-	D
	0% -	C 2		Α	Α	D	D	В	B 2	A 2	А	D	В	D
Aqua regia (80% HC1 + 20% HN	03] -	B 1	D	Α	C 1	D	С	D	D	D	D	D	D	D
Petrol	A	-	A 2	Α	В	A 2	D	D	A 1	A 2		-	-	В
Unleaded petrol	-	-	A 2	Α.	C 2	A 1	D	D	A 1	A 2	A 2	-	Α	В.
Ethane	-	-	D .	A	A 1	A	D	D	Α	A 1	-	-	-	A
Ethanolamine	-	-	A	A 1	D	В	В	В	A	A	В	-	-	D
Ether	-	D	A	A	D	D	C	D	Α	Α	B 1	B 1	С	A
Butyl ether	-	-	A 2	A 1	A 2	B 2	D	D	-	A 1	A 1	-	-	-
Isopropyl ether	-	В	A 1	A 1	В	В	D	D	A	A	A	A	-	В
Ethylene diamine	-	A	D	A	D	A	A	A	B1	В	B 1	D D 1	_	D
Ethylene glycol	Α	D	Α	Α	Α	Α	Α	Α	В	В	Α	B 1	Α	A

A Very good B Good C Relatively good	EE.		PLASTICS ELASTOMERS MI													
C Relatively good			≘	PTFE	PVC	l≓	EPDM	3NC	囯		Σ	BRASS	NO.	PER		
D Not consisted	POLYEST		POLYAMID	-		NITRIL	ш	SILICONE	SSST	SS ST	ALUMINIUM	BR	CAST IRON	COPPER		
D Not compatible	P0		P _O					S	띨	Ę	ALU		S			
Compatibility unknown 1 Satisfactory at room temperature									AISI 304 STAINLESS STEEI	STAINLESS STEEL						
2 Satisfactory up to 50°C									304	316						
3 Satisfactory for O-ring									AISI	AISI						
Aluminium fluoride	-	A 2	A 1	Α	A 2	Α	Α	В	D	D	B 1	-	D	D		
Sodium Fluoride	-	A 2	В	A 1	A 2	A 1	Α	-	D	D	В	-	С	D		
Formaldehyde 40%	В	D	Α	Α	Α	В	Α	-	A 1	Α	В	Α	В	B 2		
100%	-	В	D	Α	Α	С	Α	В	С	Α	Α	-	С	A 2		
Freon 11	Α	С	D	Α	A 2	В	D	D	Α	Α	D	-	Α	Α		
Freon 12	А	A 1	A 1	Α	A 2	Α	В	D	B 1	В	B 1	B 1	Α	Α		
Freon 22	-	-	В	Α	Α	D	Α	D	Α	Α	D	Α	D	В		
Freon 113	Α	-	-	Α	В	Α	D	D	-	-	-	-	-	Α		
Freon TF	Α	-	D	-	В	Α	D	D	Α	Α	D	-	Α	Α		
Furan (resin)	-	D	-	A	A	D	C	D	A 1	A	Α	-	-	-		
Furfural	-	D	В	Α	D	D	D	D	Α	В	A 1	-	В	Α		
Gasoline	Α.	Α	Α	B	Α	Α.	D	D	Α.	Α	D	-	A	-		
Carbon dioxide	A	A 1	A 1	Α.	A 1	A	В	В	Α.	A 1	В	-	D	-		
Hydrogen gas	А	A 2	A 2	A	A 2	A	A	C	A	A	A	-	-	Α		
Natural gas	-	A	- A 1	A	A	A	D	A	A	A	A	-	A	-		
Gelatine A	-	A 2	A 1	Α	В	Α	Α	Α	A 2	A 2	Α	D	Α			
Glucose	_	A 2	А	Α	A 2	Α	А	Α	A 1	Α	Α	Α	Α	Α		
Glycerin	Α	A 1	A 1	A	A	A	A	A	A 2	A	A	В	A	A		
Grease	_	_	_	A	A	Α	D	D	_	A	-	A	A	Α		
Hexahydrobenzene (cyclohexane)	A 1	B 1	Α	A	D	В	D	D	A 1	A	Α	Α	В	В		
Hexane	А	D	В	Α	B 1	Α	D	D	Α	Α	Α	Α	Α	Α		
Hexyl alcohol	-	Α	Α	Α	A 2	Α	С	В	Α	Α	Α	-	Α	-		
Peanut oil	-	Α	-	Α	A 1	Α	D	Α	Α	Α	Α	-	Α	Α		
ASTM OIL No. 1	-	-	-	-	-	Α	С	В	-	-	-	-	-	-		
ASTM 0il no. 2	-	-	-	-	-	Α	С	В	-	-	-	-	-	-		
ASTM Oil no. 3	-	-	-	-	-	В	С	С	-	-	-	-	-	-		
Cottonseed oil	A 1	Α	В	Α	B 2	Α	D	Α	Α	Α	Α	Α	Α	Α		
Cod liver oil	-	-	-	Α	A 1	Α	Α	В	Α	Α	Α	-	-	-		
Hydraulic oil	-	С	A 1	Α	Α	Α	D	В	Α	Α	Α	Α	Α	Α		
Synthetic hydraulic oil	-	Α	A 1	Α	Α	D	Α	В	Α	Α	Α	Α	-	Α		
Linseed oil	B 1	Α	A 1	Α	A 2	Α	D	Α	Α	Α	В	В	-	В		
Mineral oils	Α	B 1	Α	Α	В	Α	D	С	Α	Α	Α	Α	-	В		
Corn oil	Α	Α.	Α	Α.	В	D	C	Α.	Α	Α.	Α	-	Α.	В		
Coconut oil	-	A	-	A	A 1	A	D	A	Α.	Α.	Α.	-	Α	-		
Olive oil	-	A1	A 1	A 1	C	D	D	D	A	A	A	-	-	-		
Pine oil Soybean oil	-	D A 1	A	A	D A 1	D A	D	D A	A	A	A	-	C	-		
Silicone oil	А	A	A 1	A	A	A	A	С	A	A	A	-	A	A		
Hydrogen sulphide	_	A	C 1	A	ь В 1	D	В	С	C	A	В	-	D	_		
dry	A	A	C 1	A	A 2	D	В	С	C 1	A	В	D	D	D		
Hydrogen	A	A 2	A 2	A	A 2	A	A	С	A	A	A	_	-			
A				ľ	ľ	Ì			ľ							
Aluminium hydroxide	-	A 2	A 1	Α	A 2	Α	А	-	A 1	C 1	B 1	В	Α	D		
Ammonium hydroxide	С	A 1	Α	Α	Α	D	Α	Α	A 1		B 2	D	D	D		
Barium hydroxide			A 1	Α	A 2	Α	А	Α	B 1	В	D	D	D	-		
Calcium hydroxide	B 1	A 2	A 2	Α	В	Α	А	Α	B 1	В	C 1	-	Α	-		
Magnesium hydroxide	С	A 2	B 1	Α	A 2	Α	А	Α	В	A 1	C 1	D	Α	В		
Potassium hydroxide	D	Α	C 1	Α	A 1	B 1	A 2	С	В	A 1	D	D	B 2	В		
Sodium hydroxide 20%	В	D	Α	Α	Α	Α	В	A 2	В	B 2	D	В	A 2	A 2		



IFT Groupe Omerin SAS Zone Industrielle – F 63600 Ambert Tel: +33 **(0)4 73 82 32 33**

ift@omerin.com

A Very good B Good C Relatively good D Not compatible Compatibility unknown 1 Satisfactory at room temperature 2 Satisfactory up to 50°C 3 Satisfactory for O-ring Sodium hydroxide 50%	POLYESTER	1 5	POLYAMIDE	PTFE	PVC	ZIE	EPDM	SILICONE	EE	1	IET	BRASS		~
C Relatively good D Not compatible Compatibility unknown 1 Satisfactory at room temperature 2 Satisfactory up to 50°C 3 Satisfactory for O-ring	POLYEST	/ETHYLE!	YAMI	Ę	۱۵	2	Ы	Ιō	ш	ш	1=	14	. –	IШ
D Not compatible Compatibility unknown 1 Satisfactory at room temperature 2 Satisfactory up to 50°C 3 Satisfactory for O-ring	IA IUd	ET.	>		ı	□	ш	으	S	S	ΙĒ	38,	R	COPPER
Compatibility unknown 1 Satisfactory at room temperature 2 Satisfactory up to 50°C 3 Satisfactory for O-ring	۵	. =	١Ď			Ē		몽	ESS	ESS	ALUMINIUM	-	CAST IRON	၂ၓ
2 Satisfactory up to 50°C 3 Satisfactory for O-ring		19	-						¥	N.	Į₹			
3 Satisfactory for 0-ring									AISI 304 STAINLESS STEEL	316 STAINLESS STEEI				
									307	ISI 31 ₆				
Sodium hydroxide 50%									AIS	AIS				
	С	D	Α	Α	Α	A 1	B 1	A 1	В	B 1	D	D	D	В
80%	-	D	С	A 1	Α	D	B 1	A 1	С	B 1	D	D	D	D
Hypochlorite de calcium	C.	A 1	D	Α	B 1	C 1	B 1	В	C 1	B 1	D	-	D	С
Sodium hypochlorite	D	B 2	D	Α	В	D	B 1	В	D	D	D	D	D	-
Sodium hypochlorite < 20%	Α	Α	D	Α	Α	В	В	В	С	С	D	D	D	-
Isooctane	А	В	A 1	Α	A 1	A 2	D	D	A 1	A 1	A 1	Α	-	-
JP3 JP4 JP5	-	D	С	Α	С	Α	D	D	Α	Α	Α	-	Α	Α
Kerosene	С	C 1	A	A	A 2	A	D	D	Α	Α	Α	A	A	Α
Milk	_	Α	Α	Α	A 2	A 1	Α	Α	Α	Α	Α	D	D	D
Lacquers varnishes	-	A	A 1	A	D	D	D	D	A 1	A	A	-	С	A
Fuel Oil	_	В	A 1	В	A 2	D	D	D	A	A	C 1	В	A	ì
A										-11				
Mercury	В	A	Α	Α	Α	Α	Α		Α	Α	D	D	Α	D
,	В		_ A	А	A	D	D	- C	В	В	U	D	C	U
Methyl methacrylate	-	-		_					-		_	-		-
Methane	-	-	A	Α.	В	A	D	D	Α	Α	A	-	-	-
Methyl ethyl ketone	В	B 2		Α	D	D	A 2	D	A	A	В	Α	Α	A
Methyl isobutyl ketone	В	C	B 2	Α	D	D	B 1	D	В	В	В	-	С	В
Monochlorobenzene	D	C 1	D	В	D	D	D	D	Α	В	Α	B 1	В	В
Monoethanolamine	-	-	Α	A 1	D	В	В	В	Α	Α	В	-	-	D
Carbon monoxide	А	A 2	A 1	Α	A 2	Α	Α	A 2	Α	Α	Α	-	Α	Α
Mustard	-	Α	Α	Α	В	В	Α	-	Α	Α	В	-	D	-
Naphta	В	A 1	Α	В	A 1	Α	D	D	Α	Α	Α	Α	В	Α
Naphthalene	В	C	A 1	Α	D	D	D	D	Α	Α	B 1	-	Α	-
Ammonium nitrate	В.	A 1	A 1	Α	A 2	Α	Α	С	A 1	Α	B 1	D	В	D
Silver nitrate	-	Α	A 1	Α	A 1	В	Α	Α	В	В	D	-	С	-
Copper nitrate	-	B 2	D	Α	A 2	Α	-	-	Α	A 2	D	D	D	D
Magnesium nitrate	-	A 2	A 1	Α	A 2	Α	Α	-	В	В	В	-	D	В
Nickel nitrate	-	Α	A 1	A 2	Α	A 1	A 2	-	В	B 2	D	-	С	-
Lead nitrate	-	A 2	-	A 1	A 2	A 2	A 2	B 1	B 1	B 1	D	-	-	-
Potassium nitrate	В	Α	B 1	Α	Α	A 2	Α	Α	В	В	В	В	Α	Α
Sodium nitrate	-	A 2	A 1	Α	A 2	A 1	Α	D	B 1	B 1	В	-	В	D
Nitrobenzene	D	C 1	B 1	Α	D	D	B 1	D	В	В	В	-	С	В
Carbon oxide	Α	A 2	A 1	Α	A 2	Α	Α	A 2	Α	Α	Α	-	Α	Α
Ozone	С	Α	D	Α	В	D	Α	Α	В	Α	В	-	-	Α
Paraffin	-	В	A 1	Α	В	В	D	-	Α	Α	Α	Α	-	В
Pentane	-	D	A 1	Α	Α	Α	D	D	С	С	В	-	-	-
Crude oil	В	C 1	A 1	A 2	-	A 2	D	D	A 1	A 1	D	-	-	В
Phenol 10%	-	В	D	Α	C 1	D	В	D	В	В	A	-	D	В
Phenol	D	D	D	A	D	D	В	D	В	В	A	D	D	D
Dibasic ammonium phosphate	_	A 2	C 1	A 2	A 2	A	A	A	В	С	ъ В 1	B 1	D	D
monobasic	В		В	A	A	A	A	A	В	С	В		D	D
tribasic	D	C	В	A	A	A	A	A	В	В	В	-	D	D
	-		A 1					D	В	В	D	D	D	A
Sodium phosphate		A		A	A 1	A	A							
Potassium permanganate	D	A	D	A	A 1	C	A	_	B1	В	B 1	-	A	A
Hydrogen peroxide 10%	-	A	C 1	A	A 1	D	A	A	B2		A	-	C	D
30%	-	C 2	D	Α.	A 1	D	В	В	B 2	В	Α .	-	В	D
50%	-	C 2	D	A	A 1	D	B	В	B 2	A 2	A	- D	-	D

A Vary good		PLASTICS					STOM	_	METALS					
A Very good B Good	POLYESTER	POLYETHYLENE	POLYAMIDE	PTFE	PVC	NITRILE	EPDM	SILICONE	田田	田田	Σ Ω	BRASS	SON N	01000
C Relatively good	VES.		YAM	۵		발	늡	CIC	SST	SST	Σ	BR	CAST IRON	2
D Not compatible	2		POL					S	ILES	LES	ALUMINIUM		SA	
Compatibility unknown		Pol							304 STAINLESS STEE	STAINLESS STEEI	`			
1 Satisfactory at room temperature 2 Satisfactory up to 50°C									04.5	316 S				
3 Satisfactory for O-ring									AISI 3	AISI 3				
			A 1	Α.	D 1	В	_	D		-	_	D	_	D
Sodium peroxide	- D	A	A 1	A	B 2	B1	A A 2	С	A B	A A 1	C	-	C B 2	В
Caustic potash	_	A		A	A 1			D				D		
Liquid propane	А	C 1	A 1	A	A 1	A	D		A	A	A	Α	A	A
Propylene glycol	-	B 2	A	A	C 1	A	A	A	В	В	В	- D	A	A
Pyridine	С	B 1	C 1	A	D	D	В	D	A	A	В	В	A	В
Lard	-	A	A 1	A	A 1	A	D	В	A	A	A	-	A	- D
Sodium silicate	-	A 2		Α	A 2	Α	Α	Α	Α	В	D	D	В	В
Arsenic salts	В		A	-	A	-	-	-	-	-	-	-	-	-
Soap solutions	A	D	A 1	A	A	A	A	A	Α.	A 1	C	В	A	A
Soda (sodium carbonate)	-	B 2		A	A 2	A	A 2	A	A	A	D	В	В	A
	0% B	D	A	A	A	A	B	A 2	В	B 2	D	В	A2	A 2
	0% C	D	A	A	A	A1	B 1	A 1	В	B 1	D	D	D	В
	0% -	D	C	A 1	A	D	B 1	A 1	C	B 1	D	D	D	D
Styrene	D	-	A 1	A	D	D	D	D	Α.	Α.	Α.	Α	Α	В
Liquid sugars	-	-	A 1	Α	-	Α	Α	Α	Α	A	Α	-	-	Α
Liquid beet sugars	-	A 1	Α	A 1	A 2	A	A	A	A	A	Α	-	Α	Α
Lead sulphamate	-	A 1	B 1	В	В	В	Α	В	C	C	C	-	-	-
Aluminium sulphate	В		A 2	Α	A 2	Α.	Α.	Α.	В	B 2	B 1	B 1	D	A 2
Ammonium	В		A 1	Α	A 2	Α	Α	Α	В	В	A 1	D	D	D
Barium sulphate	D	B2		A	B 1	A	A	A	B 1	B 1	В	В	В	В
11 1	5% A			Α.	A 2	Α.	Α	A	В	В	D	D	D	В
	5% A		D	Α.	A 2	Α.	Α.	A	В	B	D	D	D	-
Ferric Sulphate	-	A 2		Α	Α	A	Α.	В	B1	A	D	D	D	D
Ferrous sulphate	-	A 2		Α	Α	A 2	Α.	-	B	В	B 1	B 1	D	B
Magnesium Sulphate	-	A 2		Α.	A 1	A	Α	A	A	В	B 1	Α	Α	Α
Manganese Sulphate	-	A 1	A 2	A	C	A 2	A 2	A 1	В	B 2	B1	D	A	В
Nickel sulphate	-	A	A 1	Α	A	A 1	A 1	Α	В	B 1	D	D	D	-
Potassium sulphate	В	A 2		Α	A 2	A 2	A 1	Α.	B1	A	C	D	A	В
Sodium Sulphate	-	A 2		Α.	A 2	Α.	Α	A	В	B 1	Α	В	В	В
Barium sulphide	-	B 2		A	A 2	A	A	A	B1	B 2	D	D	D	D
Sodium sulphide	-	A 2	١.	A	A 2	Α	A 2	A	В	D	D	D	С	D
Turpentine	-	D	В	Α.	D	-	D	D	Α	Α.	Α	D	-	В
Tetrachloroethylene	-	В	A 1	A	D	D	D	D	-	A	-	- D.1	A	Α
Carbon tetrachloride	-	-	-	A	-	D	D 1	D	A2	A 2	D	B 1	С	-
Dry carbon tetrachloride	D	D	- A 1	A	-	C 1	B 1	D	В	B 2		A 1	_	-
Toluene	В	C 1		Α	D	D	D	D	A	Α	A	A	A	Α
Ammonium thiosulphate	А	-	- D	-	A	A 1	-	- A	A	-	D	D	D	-
Sodium thiosulphate	-	A 1	B	A	A 2	В	A 2	A	A2	В	A	D	C	D
Trichloroethylene	С	D	C 1	A	D	D	D	D	В	В	D	-	C	A 1
Tricresylphosphate	-	B 1	A 2	A	D	D	A	С	В	В	D	-	В	В
Phosphorus trichloride	-	В	-	A 2	D	D	A 1	-	A1	A 2		-	-	D
Triethylamine Sulphur trioxide	-	-	A 1	A	В	C	A	- 6	Α.	A	-	-	A	A 1
	-		D	Α	Α	D	C 2	В	Α	C	Α	D	В	C

Non-contractual information subject to change without notice



/ IFT Groupe Omerin SAS Zone Industrielle – F 63600 Ambert Tel: +33 (0)4 73 82 32 33 ift@omerin.com By placing an order, the customer acknowledges having read and accepted our terms and conditions of sale.

APPLICATION OF THE GENERAL TERMS AND CONDITIONS OF SALE - OPPOSABILITY

These general terms and conditions of sale are systematically sent or These general terms and conditions of sale are systematically sent or given to each buyer to enable them to place an order. Consequently, placing an order implies the buyer's full and unreserved acceptance of these GCS, to the exclusion of all other documents such as prospectuses and catalogues issued by the vendor, which are for information purposes only. Unless formally accepted in writing by the vendor, no special condition may prevail over the General Conditions of Sale. In the absence of express acceptance, any condition to the contrary on the part of the buyer will therefore be unenforceable against the vendor, regardless of when it may have been brought to the vendor stetention. The fact that the vendor does not invoke any of these GCS at a given time may not be interpreted as a waiver of the right to invoke any of the said conditions at a later date.

Orders are not final until they have been confirmed in writing by the vendor in the form of an acknowledgement of receipt, unless otherwise stipulated. The vendor is only bound by orders taken by its representatives or employees subject to signed, written confirmation. The benefit of the order is personal to the buyer and may not be transferred without the vendor's agreement.

III - CHANGING AN ORDER

Any modification or cancellation of an order requested by the buyer can only be taken into consideration if it is received in writing before the

only be taken into consideration in it is received in writing boose are products are dispatched. At the vendor's discretion, amendments or cancellations shall give rise to additional invoicing or the payment of penalties equal to 25% of the amount of the initial order. If the vendor does not accept the change or cancellation, any advance payments made will not be returned.

IV. DELIVERY - GOODS DELIVERED

The vendor reserves the right to make any changes it deems necessary to its products at any time and, without obligation to modify products previously delivered or in the process of being ordered, reserves the right to modify the models defined in its prospectuses or catalogues without prior notice.

V - DELIVERY

V.I - Terms and conditions

Delivery is made either by directly handing the product to the buyer Delivery is made eitner by directly analong ne product to the buyer, or by delivery to a shipper or carrier at the vendor's warehouses. The buyer undertakes to take delivery within 8 days of notice of the goods' availability being provided. Once this period has elapsed, the vendor may either consider the order to be cancelled and the sale to be unilaterally terminated by the buyer, or storage costs will be taken into account.

V.II - Deadlines

Deliveries are made subject to availability and on a first come, first Deliveries are made subject to availability and on a first come, first served basis. The vendor is allowed to make either full or partial deliveries. The delivery times are indicated as precisely as possible, but depend on what options the vendor has in terms of procurement and transport. Should deliveries take longer than the delivery time stated, this shall not give rise to damages, deductions or the cancellation of orders in progress. Nevertheless if, one month after the indicative delivery date, the goods have not been delivered for any reason other than force majeure, the sale may then be cancelled at the request of either party; the buyer shall have their advance payment returned, but shall not be eligible for any other compensation or damages. The following are considered to be cases of force majeure which relieve the vendor of its obligation to deliver: wer, riots, fire, strikes, accidents and the vendor's own inability to obtain supplies. The vendor shall, within an appropriate time, keep the buyer abreast of the cases and within an appropriate time, keep the buyer abreast of the cases and events listed above. In any event, delivery on time can only take place if the buyer is up to date with their obligations towards the vendor, for whatever reason.

Products are delivered in mainland France carriage paid for all shipments over 900 excluding VAT. For shipments of less than 900 excluding VAT, products can be delivered carriage forward on invoice. International sales shall be subject to the Incoterm selected and specified by the parties. Should no Incoterm have been selected, the sales are deemed to be EX WORKS. The minimum invoice amount is 50 excluding VAT.

The buyer cannot claim to charge the vendor for normal resale promotion under its own name

VIII - Ricks

Products travel at the risk of the recipient, who is responsible for making any necessary observations in the event of damage or shortages and for confirming their reservations by extrajudicial document or by registered letter with acknowledgement of receipt to the carrier within three days of receipt of the goods.

VI - RECEIPT

VI - RECEIPT
Without prejudice to the measures to be taken with regard to the carrier, complaints about visible defects or the non-conformity of the product delivered with the product ordered or with the dispatch note must be made in writing within 48 hours of the arrival of the products. It is up to the buyer to provide any justification as to the reality of any defects or anomalies observed. The vendor must be given every opportunity to ascertain and remedy any such defects. It will refrain from intervening or having a third party intervene for this purpose. For products sold in packaged form, the weights and measures at the point of dispatch are taken as proof of the quantities delivered. For products sold by the metre, the lengths invoiced are those actually delivered. When they are subject to special manufacturing, they may differ from the quantities ordered by 10% without this providing grounds for

being contested by the buyer. For our hoses, the standard lengths are expressed from seat to seat of the end fittings and are toleranced in accordance with our instruction I-08-003.

VII - REPLACEMENT

VII.I - Terms and conditions

VII.1 - Terms and conditions

Non-compliant or defective products may be replaced.

Returns shall be subject to formal prior agreement between the vendor and the buyer. Any product returned without this agreement will be held at the disposal of the buyer and will not give rise to the issuance of a credit note. The costs and risks involved in such a return shall always be borne by the buyer. Returned goods must be accompanied by a return note to be attached to the parcel and must be in the condition in which the vendor delivered them.

In the event of an apparent defect or non-conformity of the products delivered, duly noted by the vendor under the conditions set out above, the buyer may obtain a free replacement or reimbursement of the products, at the vendor's discretion, to the exclusion of any compensation or damages.

VIII - WARRANTY FOR CONCEALED DEFECTS

VIII.I - Scope

Goods are guaranteed against concealed defects in pursuance of Article 1641 and subsequent articles in the French Civil Code for a period of one month counting from the delivery date. The vendor's warranty is limited month counting from the delivery date. The vendor's warranty is united to defects that are inherent to the goods sold and which existed on the day on which they were sold. The vendor may not be held liable in the event of abnormal use of the products or failure to comply with safety regulations or good engineering practice.

Under this warranty, the only obligation incumbent on the vendor

unus unis warranty, the only obligation incumbent on the vendor shall be free replacement or repair (vendor's choice) of a product or component recognised as being defective by its services. To benefit from the warranty, all products must be submitted to the vendor's after-sales service beforehand, which must provide its approval for any replacement to be provided. Any carriage costs shall be borne by the buyer.

VIII.II - Exclusions

The warranty shall not apply to conspicuous defects

Faults and deterioration due to normal wear and tear or an external accident (incorrect assembly or installation, poor storage conditions, abnormal use, etc.), or due to a modification of the goods which was neither foreseen or specified by the vendor shall also be excluded.

Prices are determined by quotation. Our prices and rates are always subject to change without notice, unless otherwise agreed.

Prices are net, ex works, exclusive of tax on the basis of the rates Prices are net, ex works, exclusive of tax on the basis of the rates communicated to the buyer for the supply of products and equipment. Unless otherwise agreed, any request for the provision of additional services such as studies, engineering, test reports, factory acceptance, approval procedures or miscellaneous certificates shall be subject to additional invoicing by the vendor which is separate from the cost of the products sold.

The payment currency shall be the Furo unless otherwise stipulated The payment currency shall be the Euro unless otherwise stipulated. Any tax, duty or other provision of service to be paid for in pursuance of French regulations or the regulations of an importing country or a transit country shall be borne by the buyer. Unless the vendor provides written agreement, carriage costs shall always be borne by the ventor. The share of the unit cost borne by the vendor for the management of waste construction products or materials from the construction sector. waste construction products of materials into the construction sector, as invoiced by the eco-organisation to which the vendor belongs under the unique identifier FR334290_040H0B, is passed on in full to the buyer of the product without any possibility of a reduction.

X - INVOICING

An invoice is drawn up for each delivery and issued at the time of delivery, unless a summary invoice, referring to several delivery notes issued, is drawn up.

XI - PAYMENT

XI.I - Terms and conditions

Unless otherwise agreed, payments shall be made within 30 days of the invoice date. In the case of deferred or forward payment, payment within the meaning of this article does not constitute the mere delivery of a bill of exchange or cheque implying an obligation to pay, but payment on the agreed due date. The buyer may not set off sums owed by the vendor against sums owed by the buyer without the vendor's written agreement.

XI.II - Down payment

The vendor reserves the right to make orders subject to the payment of a deposit.

In the event of late payment, the vendor may suspend all orders in progress without prejudice to any other course of action.

Any sum not paid by the due date featured on the invoice shall lead to the application of penalties to a sum equal to one and a half times the legal interest rate

legal interest rate.

These penalties shall be payable when the vendor so requests.

In the event of non-payment, if forty-eight hours elapse after notice has been provided without any result, the sale shall automatically be cancelled should the vendor deem fit to do so. The vendor may institute summary proceedings to request the return of the goods, without prejudice to any other damages. Cancellation shall apply not only to the order in question but also to any prior orders that are unpaid, whether or not deliveries have been made or are being delivered, and whether or not payment for them is due.

In the case of payment by bild of exchange, failure to return the bild for exchange with the proceedings of the processors with the secondary which is

of exchange will be considered as a refusal of acceptance, which is equivalent to a default in payment. Similarly, where payment is to be made in instalments, non-payment of a single instalment will result in

the entire debt becoming immediately due and payable, without notice of default being required.

In all the above cases, the sums that may be due for other deliveries, or

for any other reason, shall become payable immediately if the vendor does not opt to cancel the relevant orders. The buyer shall provide compensation for all expenses incurred due to the disputed recovery of sums owed, including the professional fees for legal officials.

Under no circumstances may payments be suspended or be subject to any compensation whatsoever without the vendor's prior written agreement. Any partial payment shall be attributed firstly to the non-preferential part of the debt, and then to the sums that have been outstanding for the longest.

XI.IV- Requirement of guarantees or settlement

The vendor reserves the right to require guarantees or payment in cash or by bill of exchange payable on demand, prior to the execution of orders received.

XII - TRANSFER OF RISKS

The transfer of risks for products, even for a sale that is agreed to on a carriage-paid basis, shall occur as of shipment from the vendor's warehouse.

wareinuse. This means in particular that the goods travel at the buyer's risk, and it is the buyer's responsibility in the event of damage, loss or shortages to make any reservations or take any action against the carriers responsible.

The goods covered by this contract are sold subject to retention of title: transfer of title is subject to full payment of the price by the buyer on the agreed due date.

the agreed due dark in the event of non-payment on the due date, the vendor will regain possession of the goods of which it remains the owner and may, at its discretion, terminate the contract by simple registered letter sent

to the buyer. The buyer shall refrain from any transformation, incorporation or

assembly of the goods prior to payment.

The buyer must store the goods sold under retention of title in such a way that they cannot be confused with goods of the same nature from other vendors.

XIV - PACKAGING

Unless otherwise agreed, consignment of the cable drums is invoiced for at the same time as the cables (based on the professional rate in force). A refund is provided for this subject to deduction of a fixed fee if the cable drums are returned carriage-paid and in good condition within a maximum period of 3 months. Beyond this period, the vendor may apply a rental fee of 2.5% of the price per month. Packaging items and cable drums bearing the vendor's trademark may only be used for its products and may not be used for anyone else's products under any circumstances. Any breach of this rule will expose the offender to criminal prosecution and the payment of damages

XV - INDUSTRIAL PROPERTY

All equipment, models, plans, specifications, technical documents, assembly instructions, user manuals and other items of information

provided by the vendor shall remain its property at all times. The buyer may not claim any ownership whatsoever over the equipment, models, plans and specifications and other items of information and may not use them outside the context of the sales contract under any

circumstances.
The buyer shall refrain from reproducing the Vendor's products

All industrial property rights relating to the results of the execution of the order shall remain the property of the vendor for an unlimited period and without geographical limitation.

XVI - CONFIDENTIALITY

The Buyer shall consider any information given, technical formula, or concept it may obtain knowledge of through this contract to be strictly confidential and shall refrain from divulging it. For the purposes of this clause, the buyer shall be liable for its employees as if they were itself. However, the buyer may not be held liable for any disclosure if the

elements disclosed are in the public domain or if the buyer had knowledge of them or obtained them from third parties by legitimate

means.

Likewise, the vendor undertakes to keep strictly confidential any information it may have obtained in the performance of this contract and not to divulge it to anyone either during the performance of the agreement or after its termination.

XVII - COMPETENCE - APPLICABLE LAW

XVII - COMPETENCE - APPLICABLE LAW
The courts of Thiers shall have sole jurisdiction in the event of any
dispute of any nature or any challenge relating to the formation and
performance of the order, unless the vendor prefers to bring the matter
before any other competent court.
This clause applies even in the event of summary proceedings,
incidental claims, multiple defendants or third-party claims, and
regardless of the method and terms of payment, without any jurisdiction
clauses that may write the busers' degrees being an obstracted to the

clauses that may exist in buyers' documents being an obstacle to the

application of this clause. The applicable law is French law.

IMPORTANT

- Only hoses manufactured in our workshops benefit from our product certifications and specific guarantees.
- In the case of sales of spare parts (hoses, fittings, bushings), our guarantees only cover our supplies to the exclusion of any manufacturing operations: assembly, crimping, etc. carried out outside our workshops.



IFT Groupe Omerin SAS Zone Industrielle – F 63600 Ambert Tel: +33 (0)4 73 82 32 33 ift@omerin.com



/ IFT Groupe Omerin SAS Zone Industrielle – F 63600 Ambert Tel: +33 [0]4 73 82 32 33 ift@omerin.com

